

NOTICE OF LICENSURE COMMITTEE TELECONFERENCE MEETING AND AGENDA

Friday, January 13, 2023 10:00 a.m. – 4:00 p.m. or until completion of business

If Joining by Computer:

https://dca-meetings.webex.com/dcameetings/j.php?MTID=md72eeb72f85fa775aabf3f346a4c1791

> Event number: 2488 036 7102 Event password: BOP01132023

<u>If Joining by Phone</u>: +1-415-655-0001 US Toll Access code: 248 803 67102 Passcode: 26701132

The Committee will hold the Committee Meeting via WebEx as noted above. In accordance with Government Code section 11133, this meeting will be held by teleconference with no physical public location.

To avoid potential technical difficulties, please consider submitting any written comments by January 6, 2023, to <u>bopmail@dca.ca.gov</u>.

Action may be taken on any item on the agenda.

Committee Members	Board Staff	
Mary Harb Sheets, PhD, Chairperson	Antonette Sorrick, Executive Officer	
Julie Nystrom	Jonathan Burke, Assistant Executive Officer	
Lea Tate, PsyD	Stephanie Cheung, Licensing Manager	
	Jason Glasspiegel, Central Services Manager	
	Sandra Monterrubio, Enforcement Program	
	Manager	
	Mai Xiong, Licensing/BreEZe Coordinator	
	Liezel McCockran, CE/Renewals Coordinator	
	Lavinia Snyder, Examination Coordinator	
	Evan Gage, Special Project Analyst	
	Brittany Ng, Board Counsel	

10:00 a.m. - OPEN SESSION

- 1. Call to Order/Roll Call/Establishment of a Quorum
- 2. Public Comment(s) for Items not on the Agenda. Note: The Committee may not discuss or take action on any matter raised during this public comment section, except to decide whether to place the matter on the agenda of a future meeting [Government Code Sections 11125 and 11125.7(a)]
- 3. Chairperson's Welcome and Opening Remarks
- 4. Approval of the Licensure Committee Meeting Minutes: July 22, 2022
- 5. Staff Reports
 - a. Licensing Report (M. Xiong)
 - b. Continuing Education and Renewals Report (L. McCockran)
 - c. Examination Report (L. Snyder)
- 6. Board Response to Psychologist Applications Correspondence Review (S. Cheung)
- 7. Examination for Professional Practice in Psychology (EPPP) 2 Status
- 8. Recommendations for Agenda Items for Future Licensure Committee Meetings.

CLOSED SESSION

 Closed Session – The Licensure Committee will Meet in Closed Session Pursuant to Government Code Section 11126(c)(2) and Business and Professions Code Section 2949 to Discuss and Decide on Qualifications for Licensure.

RETURN TO OPEN SESSION

ADJOURNMENT

Action may be taken on any item on the agenda. Items may be taken out of order or held over to a subsequent meeting, for convenience, to accommodate speakers, or to maintain a quorum. Meetings of the Board of Psychology are open to the public except when specifically noticed otherwise, in accordance with the Open Meeting Act.

If a quorum of the Committee becomes unavailable, the chair may, at their discretion, continue to discuss items from the agenda [Government Code section 11125(c)].

The meeting is accessible to the physically disabled. To request disability-related accommodations, use the contact information below. Please submit your request at least five (5) business days before the meeting to help ensure availability of the accommodation.

You may access this agenda and the meeting materials at <u>www.psychology.ca.gov</u>. The meeting may be canceled without notice. To confirm a specific meeting, please contact the Board.

Contact Person: Antonette Sorrick 1625 N. Market Boulevard, Suite N-215 Sacramento, CA 95834 (916) 574-7720 bopmail@dca.ca.gov

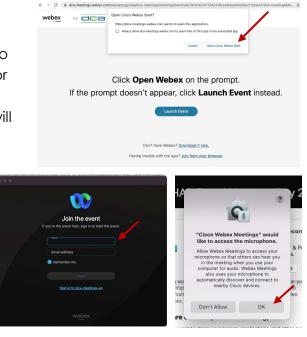
The goal of this committee is to create and maintain a clear and efficient framework for licensure, examination processes, and continuing professional development through the Board's statutes and regulations to ensure licensees meet the qualifications necessary to practice safely and ethically. The Committee communicates relevant information to its affected stakeholders.

If joining using the meeting link

Click on the meeting link. This can be found in the meeting notice you received.

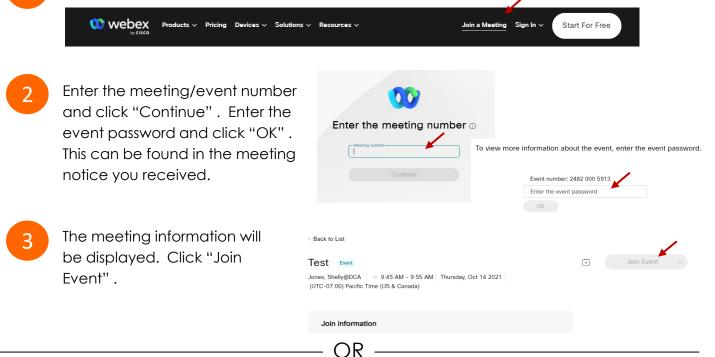
If you have not previously used Webex on your device, your web browser may ask if you want to open Webex. Click "Open Cisco Webex Start" or "Open Webex", whichever option is presented. DO NOT click "Join from your browser", as you will not be able to participate during the meeting.

3 Enter your name and email address. Click "Join as a guest" . Accept any request for permission to use your microphone and/or camera.



If joining from Webex.com

Click on "Join a Meeting" at the top of the Webex window.



OR

Connect via telephone*:

You may also join the meeting by calling in using the phone number, access code, and passcode provided in the meeting notice.

Microphone

Microphone control (mute/unmute button) is located on the command row.





Green microphone = Unmuted: People in the meeting can hear you.

🖉 Unmute 🗸

Red microphone = Muted: No one in the meeting can hear you.

Note: Only panelists can mute/unmute their own microphones. Attendees will remain muted unless the moderator enables their microphone at which time the attendee will be provided the ability to unmute their microphone by clicking on "Unmute Me".

If you cannot hear or be heard

Click on the bottom facing arrow located on the Mute/Unmute button.

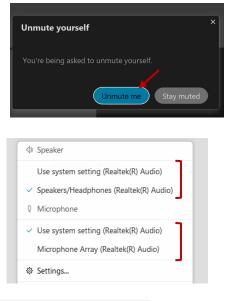
From the pop-up window, select a different:

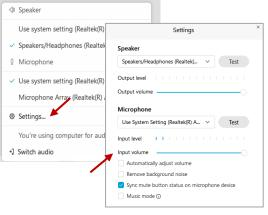
- Microphone option if participants can't hear you.
- Speaker option if you can't hear participants.

If your microphone volume is too low or too high

Locate the command row – click on the bottom facing arrow located on the Mute/Unmute button.

- From the pop-up window: Click on "Settings...":
- Drag the "Input Volume" located under microphone settings to adjust your volume.





Audio Connectivity Issues

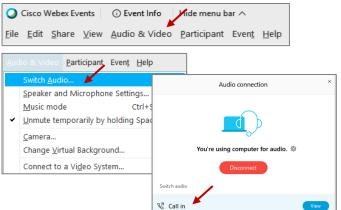
If you are connected by computer or tablet and you have audio issues or no microphone/speakers, you can link your phone through Webex. Your phone will then become your audio source during the meeting.



Click on "Audio & Video" from the menu bar.

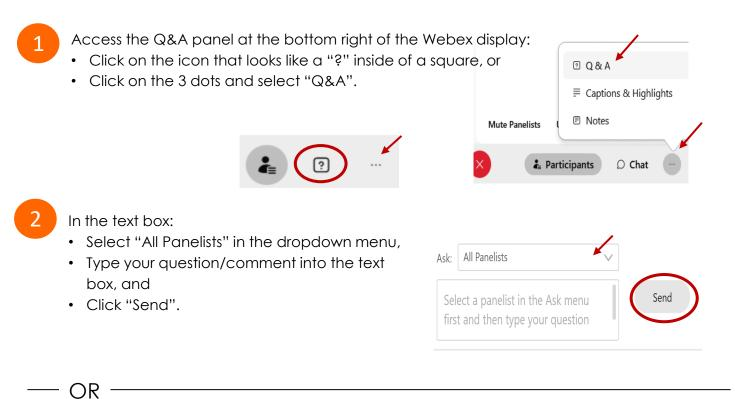


Select the "Call In" option and following the directions.



Audio

The question-and-answer feature (Q&A) is utilized for questions or comments. Upon direction of the meeting facilitator, the moderator will open the Q&A panel for meeting participants to submit questions or comments. NOTE: This feature is not accessible to those joining the meeting via telephone.



If connected via telephone:

- Utilize the raise hand feature by pressing *6 to raise your hand.
- Repeat this process to lower your hand.
- 3

The moderator will call you by name and indicate a request has been sent to unmute your microphone. Upon hearing this prompt:

• Click the **Unmute me** button on the pop-up box that appears.



OR -

If connected via telephone:

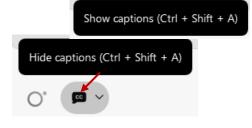
• Press *3 to unmute your microphone.

Closed Captioning

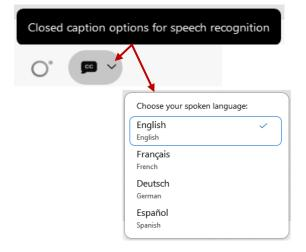
Webex provides real-time closed captioning displayed in a dialog box on your screen. The captioning box can be moved by clicking on the box and dragging it to another location on your screen.

Jones, Shelly@DCA: Public comments today. We will be utilizing the question and answer feature in Webex

The closed captioning can be hidden from view by clicking on the closed captioning icon. You can repeat this action to unhide the dialog box.



You can select the language to be displayed by clicking the drop-down arrow next to the closed captioning icon.



You can view the closed captioning dialog box with a light or dark background or change the font size by clicking the 3 dots on the right side of the dialog box.

Jones Webe	Shelly@DCA: Public comments today. We will be utilizing the question and answer x	eature in X	
		Back to default po	
		Font size	>
		View captions and	highlights