

NOTICE OF LICENSURE COMMITTEE TELECONFERENCE MEETING

Friday, February 2, 2024 10:00 a.m. – 4:00 p.m. or until Completion of Business

If Joining by Computer:

https://dca-meetings.webex.com/dcameetings/j.php?MTID=mbf10db1b71009d031801510fe42d2288 Event number: 2487 613 4448

Event password: BOP22

<u>If Joining by Phone</u>: +1-415-655-0001 US Toll Access code: 2487 613 4448 Passcode: 26722

The Licensure Committee will hold the Committee Meeting via WebEx, as noted above, and via teleconference at the following locations:

Primary Location (members/staff):

Department of Consumer Affairs 1625 N. Market Blvd., El Dorado Room Sacramento, CA 95834

<u>Teleconference Locations / Additional Locations at Which</u> <u>the Public May Observe or Address the Board and Where Members will be Present</u>:

> 12803 Pimpernel Way San Diego, CA 92129

2888 Eureka Way, Suite 200 Redding, CA 96001

To avoid potential technical difficulties, submit any written comments by January 26, 2024, to <u>bopmail@dca.ca.gov</u>.

Action may be taken on any item on the agenda.

Committee Members

Mary Harb Sheets, PhD, Chairperson Julie Nystrom Lea Tate, PsyD

Board Staff

Antonette Sorrick, Executive Officer Jonathan Burke, Assistant Executive Officer Stephanie Cheung, Licensing Manager Cynthia Whitney, Central Services Manager Sandra Monterrubio, Enforcement Program Manager Mai Xiong, Licensing/BreEZe Coordinator Liezel McCockran, CPD/Renewals Coordinator Lavinia Snyder, Examination Coordinator Anthony Pane, Board Counsel

Friday, February 2, 2024

10:00 a.m. – OPEN SESSION

- 1. Call to Order/Roll Call/Establishment of a Quorum
- Public Comment(s) for Items not on the Agenda. Note: The Committee may not discuss or take action on any matter raised during this public comment section, except to decide whether to place the matter on the agenda of a future meeting [Government Code Sections 11125 and 11125.7(a)]
- 3. Chairperson's Welcome and Opening Remarks
- 4. Review and Possible Approval of the Licensure Committee Meeting Minutes: July 21, 2023
- 5. Staff Reports
 - a. Licensing Report (M. Xiong)
 - b. Continuing Education/Professional Development and Renewals Report (L. McCockran)
 - c. Examination Report (L. Snyder)
- 6. DCA Office of Professional Examination Services (OPES) Presentation on Examination Performance: APA-accredited vs. Non APA-accredited programs
- 7. Barriers to Telehealth Survey Follow-Up: Review Competency Requirements for Doctoral Programs, Training Settings, and Supervised Experience
- 8. Recommendations for Agenda Items for Future Licensure Committee Meetings

CLOSED SESSION

 Closed Session – The Licensure Committee will Meet in Closed Session Pursuant to Government Code Section 11126(c)(2) and Business and Professions Code Section 2949 to Discuss and Consider Qualifications for Licensure.

ADJOURNMENT

Action may be taken on any item on the agenda. Items may be taken out of order or held over to a subsequent meeting, for convenience, to accommodate speakers, or to maintain a quorum. Meetings of the Board of Psychology are open to the public except when specifically noticed otherwise, in accordance with the Open Meeting Act.

The meeting is accessible to the physically disabled. To request disability-related accommodations, use the contact information below. Please submit your request at least five (5) business days before the meeting to help ensure availability of the accommodation.

You may access this agenda and the meeting materials at <u>www.psychology.ca.gov</u>. The meeting may be canceled without notice. To confirm a specific meeting, please contact the Board.

Contact Person: Antonette Sorrick 1625 N. Market Boulevard, Suite N-215 Sacramento, CA 95834 (916) 574-7720 bopmail@dca.ca.gov

The goal of this committee is to create and maintain a clear and efficient framework for licensure, examination processes, and continuing professional development through the Board's statutes and regulations to ensure licensees meet the qualifications necessary to practice safely and ethically. The Committee communicates relevant information to its affected stakeholders.



MEMORANDUM

| DATE | January 17, 2024 |
|---------|---|
| то | Licensure Committee Members |
| FROM | Sarah Proteau Board Liaison - Central Services Unit |
| SUBJECT | Agenda Item # 4 – Discussion and Possible Approval of the Committee Meeting Minutes: July 21, 2023 |

Background:

Attached are the draft minutes of the July 21, 2023, Committee Meeting.

Action Requested:

Review and approve the minutes of the July 21, 2023, Committee Meeting.



| 1 | |
|-----------|--|
| 2 | DRAFT LICENSURE COMMITTEE TELECONFERENCE MINUTES |
| 3 4 | Friday, July 21, 2023 |
| 5 | T hudy, buly 21, 2020 |
| 6 | Primary Location (members/staff): |
| 7 | |
| 8 | Department of Consumer Affairs |
| 9 | 1625 N. Market Blvd., El Dorado Room |
| 10 | Sacramento, CA 95834 |
| 11 | |
| 12 | Teleconference Locations / Additional Locations at Which |
| 13 | the Public May Observe or Address the Board: |
| 14 1 r | |
| 15 16 | 12803 Pimpernel Way San Diego, CA 92129 |
| 17 | Sall Diego, CA 92129 |
| 18 | 2888 Eureka Way, Suite 200 |
| 19 | Redding, CA 96001 |
| 20 | |
| 21 | Committee Members |
| 22 | Mary Harb Sheets, PhD, Chairperson |
| 23 | Julie Nystrom |
| 24 | Lea Tate, PsyD |
| 25 | |
| 26 | Board Staff |
| 27 | Antonette Sorrick, Executive Officer |
| 28 | Jonathan Burke, Assistant Executive Officer |
| 29 | Stephanie Cheung, Licensing Manager |
| 30 31 | Cynthia Whitney, Central Services Manager Sandra Monterrubio, Enforcement Program Manager |
| 32 | Mai Xiong, Licensing/BreEZe Coordinator |
| 33 | Liezel McCockran, CPD/Renewals Coordinator |
| 34 | Lavinia Snyder, Examination Coordinator |
| 35 | Evan Gage, Special Project Analyst |
| 36 | |
| 37 | Agenda Item 1: Call to Order/Roll Call/Establishment of a Quorum |
| 38 | |
| 39 | Chairperson Harb Sheets called the meeting to order at 10 a.m., roll was taken, and a |
| 40 | quorum established. |
| 41 | |
| 42 | Ms. McCockran provided information regarding CPD and how licensees could claim |
| 43 44 | hours for CPD credit. |
| 44 45 | Agenda Item 2: Public Comment(s) for Items not on the Agenda. |
| 45 46 | Agenua item 2. Fublic Comment(5) for items not on the Agenua. |
| 47 | Dr. Harb Sheets introduced this item. |

| 48 | |
|----------|--|
| 49 | There was no public comment offered. |
| 50 | A second a litera 2. Obsime an ania Wales and Onemine Demonstra |
| 51 52 | Agenda Item 3: Chairperson's Welcome and Opening Remarks |
| 52 53 | Dr. Harb Sheets welcomed all participants and provided housekeeping information. |
| 53 54 | Dr. Harb Sheets welcomed all participants and provided housekeeping information. |
| 55 | There was no Committee or public comment offered. |
| 56 | |
| 57 | Agenda Item 4: Review and Possible Approval of the Licensure Committee |
| 58 | Meeting Minutes: January 13, 2023 |
| 59 | |
| 60 | Dr. Harb Sheets introduced this item. |
| 61 | |
| 62 | It was M/(Nystrom)/S(Tate)/C to approve the Licensure Committee Meeting minutes |
| 63 64 | from January 13, 2023. |
| 65 | There was no Committee or public comment offered. |
| 66 | There was no committee of public comment encied. |
| 67 | Votes: 3 Ayes (Harb Sheets, Nystrom, Tate), 0 Noes |
| 68 | |
| 69 | Agenda Item 5: Staff Reports |
| 70 | |
| 71 | Dr. Harb Sheets introduced this item. |
| 72 73 | a. Licensing Report (M. Xiong) |
| 73 74 | |
| 75 | Ms. Xiong provided this report which was included in the meeting materials beginning |
| 76 | on page 12. |
| 77 | |
| 78 | There was no Committee or public comment offered. |
| 79 | |
| 80 | b. Continuing Education/Professional Development and Renewals Report (L. |
| 81 | McCockran) |
| 82 83 | Ms. McCockran provided this report which was included in the meeting materials |
| 84 | beginning on page 20. |
| 85 | |
| 86 | There was no Committee comment offered. |
| 87 | |
| 88 | Public Comment |
| 89 | |
| 90 | Anson Levine asked how many licensed psychologists are in the state of California. |
| 91 02 | Ma Viena stated that the attachment A which was now 45 of the mostly was to inter- |
| 92 93 | Ms. Xiong stated that the attachment A which was page 15 of the meeting materials provided this information. |
| 93 94 | |
| 74 | |

95 There was no further public comment offered.

- 96 97 c. Examination l
- 98

c. Examination Report (L. Snyder)

99 Ms. Snyder provided this report which was included in the meeting materials beginning 100 on page 23.

- 101
- 102 There was no Committee or public comment offered.
- 103

104Agenda Item 6: Discussion and Possible Action on Establishing Target Licensing105Application Processing Timeframes

106

107 Dr. Harb Sheets introduced this item.108

109 Ms. Cheung provided this report which was included in the meeting materials beginning 110 on page 31.

112 Dr. Harb Sheets asked if there was an estimated timeframe it would take to achieve the 113 goal of a two-week turnaround on communication.

114

111

Discussion ensued about the estimated timeframe listed of two weeks to receive communication on initial application status is reasonable and attainable. It was discussed that the goal could be placed in the 5-year Strategic Plan, to be addressed late in 2023.

119

120 It was M/(Nystrom)/(Tate)/C to recommend to the full Board that the two-week timeline 121 be set as a target processing timeline to be included in the Strategic Plan for the initial 122 licensing application.

123

125

- 124 There was no Committee or public comment offered.
- 126 Votes: 3 Ayes, (Harb Sheets, Nystrom, Tate), 0 Noes

127

Agenda Item 7: Discussion and Possible Action on the Certificate of Professional Qualification (CPQ) Outreach Survey Questions by the Association of State and Provincial Psychology Boards (ASPPB)

- 131
- 132 Dr. Harb Sheets introduced this item.

133

Ms. Cheung provided this item which was included in the meeting materials beginning on page 32. She asked the committee to consider the following questions which had been provided by ASPPB, which were commented on individually. The first question presented was:

138

139 1. How would your jurisdiction feel about ASPPB requiring applicants to only come from

140 APA/CPA or ASPPB/National Register Designated Doctoral Programs in Psychology

141 to be eligible for the CPQ?

142

143 Discussion ensued regarding how it could affect applicants for California psychologist 144 licenses.

145

146 Concern was expressed that should ASPPB add this requirement, it would limit some 147 California doctoral students from eligibility for the CPQ, although it would not limit those 148 students from obtaining licensure in California.

- 149
- 150 Public Comment
- 151

152 Dr. Carol Breiling provided comment regarding APA accreditation and stated that a 153 requirement of APA accreditation would limit the ability to practice.

154

155 Dr. Harb Sheets stated that the California Board of Psychology does not require 156 applicants to have attended a school with APA accreditation to apply for licensure.

157

Jo Linder Crow, California Psychological Association, (CPA), provided comment that this was an ongoing effort by ASPPB to make APA accreditation a requirement which was why the Board opted out of joining PsyPact and urged the Board to comment to ASPPB.

162 163 It was M/(Tate)/S(Harb Sheets)/C to recommend to the full Board in a letter to ASPPB 164 stating concern regarding not including certain institutions in the CPQ as it was laid out 165 currently and the limitations which would result in terms of people entering the 166 profession.

- 167
- 168 Public comment
- 169

170 Dr. Carol Breiling stated that no barrier should be created to practice in the industry. 171

172 Dr. Gary Longwith provided comment regarding ASPPB and questions as to what 173 ASPPB did as an organization.

174

175 Ms. Sorrick provided clarification on the relationship of the California Board of 176 Psychology and ASPPB. As a licensing Board, California Board does allow regional 177 accreditation.

178

179 It was clarified these were questions presented to the Board from ASPPB and comment180 had been requested of the Board.

181

185

187

182 There was no further Committee or public comment offered.183

184 Votes: 3 Ayes, (Harb Sheets, Nystrom, Tate), 0 Noes

186 Ms. Cheung presented the second question, which was:

188 2. In addition to an Official CPQ Verification from ASPPB, does the California Board of

- 189 Psychology require any additional documentation (e.g., Supervised Experience
- 190 Documentation/EPPP Score Verification/etc.)?
- 191
- 192 Dr. Harb Sheets asked Ms. Cheung if there was anything that the Board required 193 beyond the CPQ Verification.
- 194
- Ms. Cheung stated that the Board does require official transcripts from the applicant because we have to primary source the applicant's education qualification. Additionally, they are asked to provide their current license information so that the Board can verify they are licensed and in good standing.
- 199
- It was M/(Tate)/S(Nystrom)/C to present this question to the full Board, state what the
 requirements were, and ask the Board to consider how to respond to the question from
 ASPPB.
- 203
- There was no Committee or public comment offered.
- 206 Votes: 3 Ayes, (Harb Sheets, Nystrom, Tate), 0 Noes 207
- 208 Agenda Item 8: Recommendations for Agenda Items for Future Licensure
 209 Committee Meetings
 210
- 211 Dr. Harb Sheets introduced this item.
- 212213 There was no Committee comment offered.
- 214
- 215 Public Comment216
- 217 Dr. Carol Breiling provided comment that APA 218
- Ms. Sorrick asked that Foreign Master's degree conversation to be added to the next Licensing Committee Meeting Agenda.
- 221
- Ms. McCockran provided the CPD credit for the meeting of 1 hour 30 minutes and how to record and report this to the Board.
- 224 225 CLOSED SESSION
- 226

Agenda Item 9: Closed Session – The Licensure Committee will meet in Closed
 Session Pursuant to Government Code Section 11126(c)(2) and Business and
 Professions Code Section 2949 to Discuss and Consider Qualifications for
 Licensure.

- The Committee met in closed session.
- 233
- 234 ADJOURNMENT
- 235

The meeting adjourned at 12:32 p.m.



MEMORANDUM

| DATE | January 16, 2024 |
|---------|---|
| то | Licensure Committee Members |
| FROM | Mai Xiong Licensing/BreEZe Coordinator |
| SUBJECT | Agenda Item 5a Licensing Report |

BreEZe Update:

The Board has launched the new Registered Psychological Testing Technician (PTT) applications on BreEZe as of January 4, 2024. Individuals can apply for a PTT registration and pay the application fee online. PTT applicants or registrants can request to add or change a supervisor and update their addresses of record. Online renewal functionality has also been enabled for PTT registrants. As of today, January 16, 2024, the Board has received 10 PTT Registration applications and one PTT Add or Change Supervisor application via BreEZe.

License/Registration Data by Fiscal Year:

| Psychologist* 20,575 20,227 20,024 20,580 21,116 22,005 22,218 | 22,289 | 22,611 | 22,732 |
|---|--------|--------|--------|
| Psychological Associate 1,701 1,580 1,446 1,361 1,344 1,348 | 1,450 | 1,744 | 1,836 |

*Includes licensees who are in Current and Inactive status **As of January 16, 2024

As of January 16, 2024, there are 22,732 licensed psychologists and 1,836 registered psychological associates that are overseen by the Board. This includes 20,485 licensed psychologists who are in the "current" status and 2,247 licensed psychologists who are in the "inactive" status, which is provided in the Licensing Population Report (Attachment A). This report in Attachment A also provides a snapshot of the number of psychologists and psychological associates in each status at the time it was generated.

Staff will be gathering data regarding the new Registered Psychological Testing Technician category and will include data for the Committee's information at the next meeting.

Application Workload Reports:

The attached reports provide statistics from July 2023 through December 2023 on the application status by month for psychologist license and psychological associate registration (see Attachment B). On each report, the type of transaction is indicated on

the x-axis of the graphs. The different types of transactions and the meaning of the transaction status are explained below for the Committee's reference.

Psychologist Application Workload Report

"Exam Eligible for EPPP" (Examination for Professional Practice in Psychology) is the first step towards licensure. In this step, an applicant has applied to take the EPPP. An application with an "open" status means it is deficient or pending initial review.

"Exam Eligible for CPLEE" (California Psychology Law and Ethics Examination) is the second step towards licensure. In this step, the applicant has successfully passed the EPPP and has applied to take the CPLEE. An application with an "open" status means it is deficient or pending review.

"CPLEE Retake Transaction" is a process for applicants who need to retake the CPLEE due to an unsuccessful attempt. This process is also created for licensees who are required to take the CPLEE due to probation. An application with an "open" status means it is deficient, pending review, or an applicant is waiting for approval to re-take the examination when the new form becomes available in the next quarter. Since applicants/licensees are eligible to take the CPLEE only once each quarter, the trend includes a significant increase of approved CPLEE Retake transactions in the following months: January, April, July, and October.

"Initial App for Psychology Licensure" is the last step of licensure. This transaction captures the number of licenses that are issued if the status is "approved" or pending additional information when it has an "open" status.

Psychological Associate Application Workload Report

Psychological Associate registration application is a single-step process. The "Initial Application" transaction provides information regarding the number of registrations issued as indicated by an "approved" status, and any pending application that is deficient or pending initial review is indicated by an "open" status.

Since all psychological associates hold a single registration number, an additional mechanism, the "Change of Supervisor" transaction, is created to facilitate the process for psychological associates who wish to practice with more than one primary supervisor or to change primary supervisor. A transaction is opened and processed when all information is received, thus there is no open status for this transaction type.

Applications and Notifications Received

Attachment C provides the number of new applications and notifications received in the last 12-month period. In comparison to the same 12-month period in 2022, there is a decrease of 58 psychologist applications and 32 psychological associate applications and an increase of 127 psychological associate notifications.

Average Application Processing Timeframes

The Board reviews and processes applications based on a first-come, first-served basis. This includes, but not limited to, all applications, supporting materials, and responses to application deficiencies, are reviewed according to the date they are received.

Attachment D (Average Application Processing Timeframes) provides a 6-month overview of average application processing timeframes in business days. The processing timeframes are collected and posted on the Board's website approximately every two weeks. The monthly average application processing timeframes provided on Attachment D are based on the first set of data collected for that month.

The average processing timeframes for psychologist applications and request show an increase trend toward the end of the year. However, there appears to be a decrease in the average processing timeframes as of January 2024 for psychologist and psychological associate applications.

Attachments:

- A. Licensing Population Report as of January 16, 2024
- B. Application Workload Reports July 2023 December 2023 as of January 16, 2024
- C. Applications and Notifications Received January 2023 December 2023 as of January 16, 2024
- D. Average Application Processing Timeframes August 2023 to January 2024 as of January 16, 2024

Action:

This is for informational purposes only. No action is required.

Attachment A



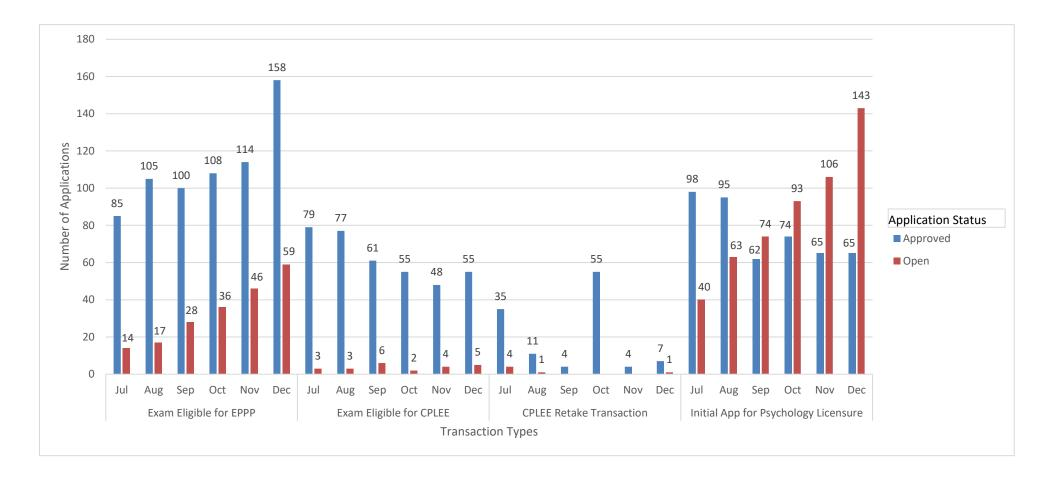
STATE DEPARTMENT OF CONSUMER AFFAIRS BREEZE SYSTEM



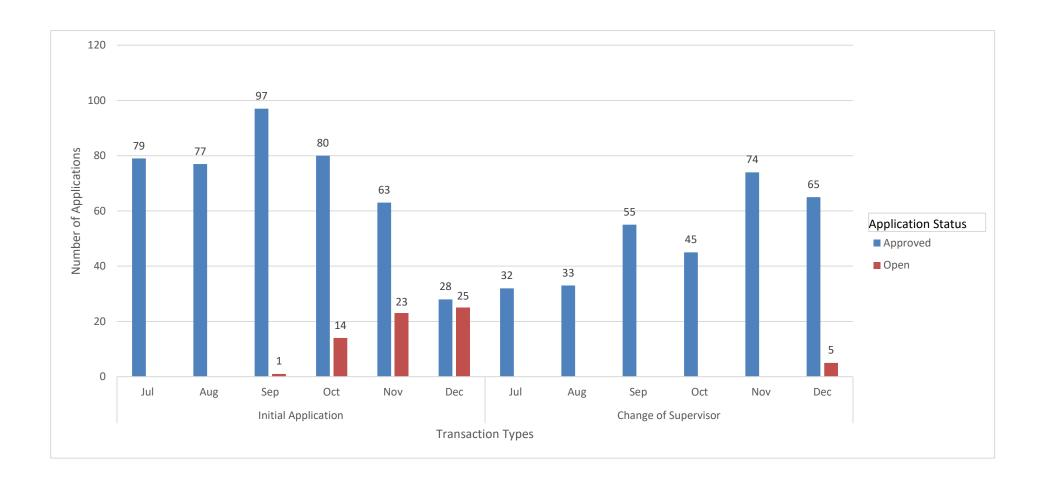
LICENSING POPULATION REPORT BOARD OF PSYCHOLOGY AS OF 1/16/2024

| | | License Status | | | | | | | | |
|-------------------------|-----------------------|----------------|------------|-----------|---------|----------|-------------|---------|----------------------------------|--------|
| | Licensing Enforcement | | | | | | | | | |
| License Type | Current | Inactive | Delinquent | Cancelled | Retired | Deceased | Surrendered | Revoked | Revoked, Stayed, Probation | Total |
| Psychologist | 20,485 | 2,247 | 1,633 | 7,897 | 292 | 1,080 | 268 | 163 | 122 | 34,187 |
| Psychological Associate | 1,836 | 0 | 71 | 24,019 | 0 | 8 | 15 | 8 | 18 | 25,975 |
| Total | 22,321 | 2,247 | 1,704 | 31,916 | 292 | 1,088 | 283 | 171 | 140 | 60,162 |

Psychologist Application Workload Report July 1, 2023 to December 31, 2023 As of January 16, 2024

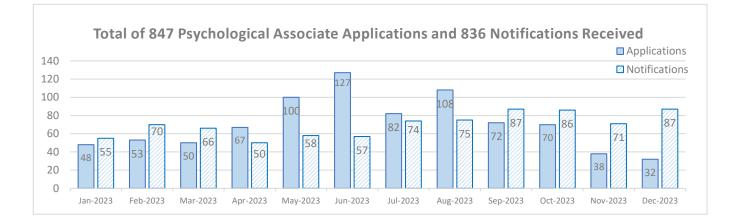


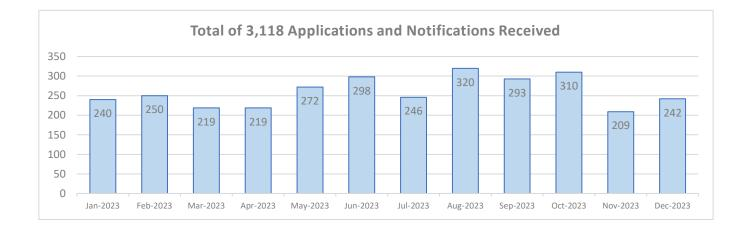
Psychological Associate Application Workload Report July 1, 2023 to December 31, 2023 As of January 16, 2024



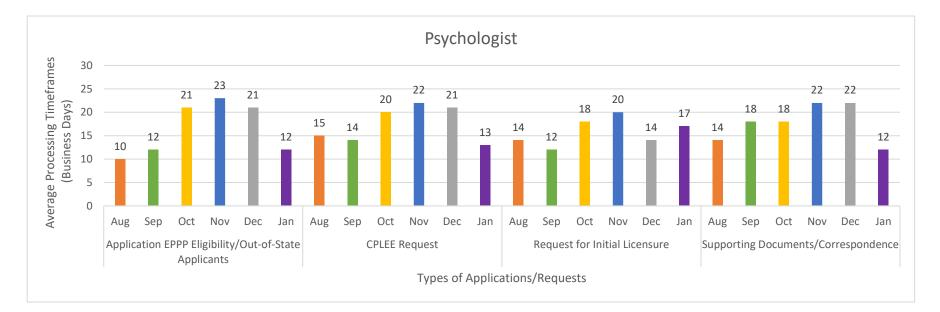
Applications and Notifications Received from January 2023 to December 2023 As of January 16, 2024

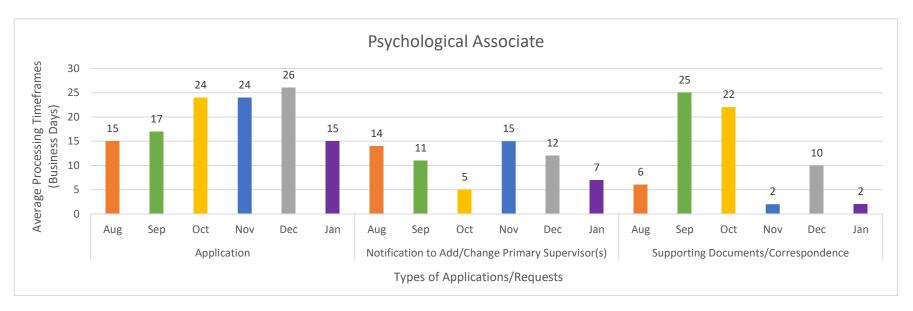






Average Application Processing Timeframes from August 2023 to January 2024 As of January 16, 2024







MEMORANDUM

| DATE | January 18, 2024 |
|---------|---|
| то | Licensure Committee Members |
| FROM | Liezel McCockran CE/CPD and Renewals Coordinator |
| SUBJECT | Agenda Item #5(b) – Continuing Education (CE)/Professional Development (CPD) and Renewals Report |

For renewals, between January 2023 through December 2023, 78 percent of Psychologists renewed as Active. Approximately 91 percent of Psychologists and Psychological Associates renewed their license online using BreEZe per month.

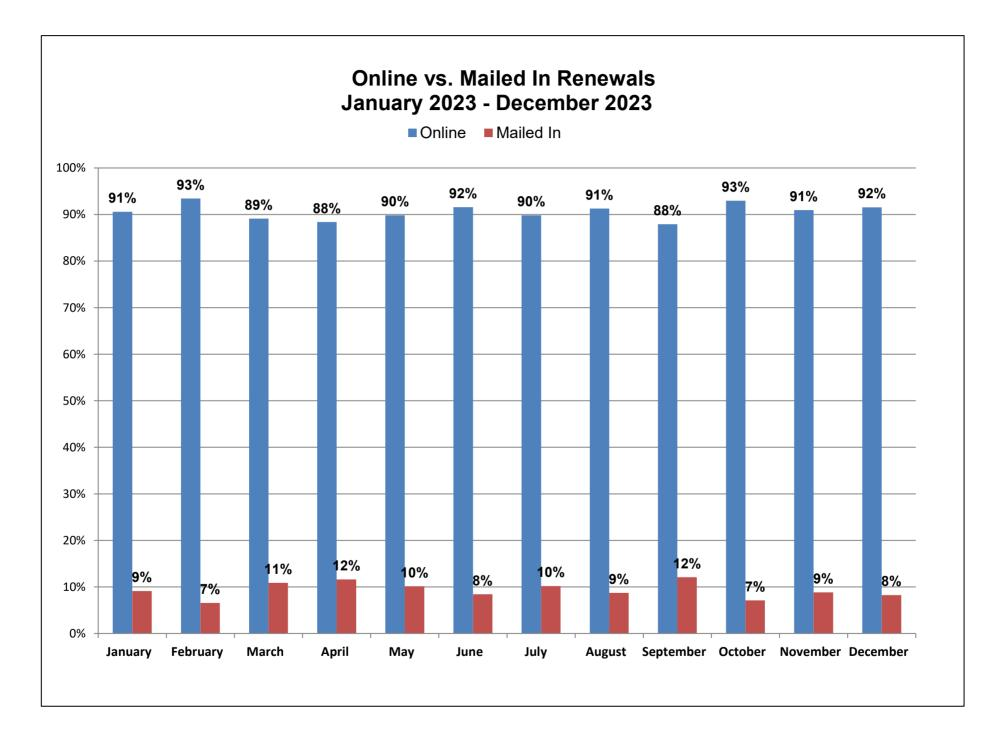
CE/CPD audits were sent out for June 2023 through December 2023. The pass rate stands as 58%. However, it's worth noting that 18% of audits are pending completion.

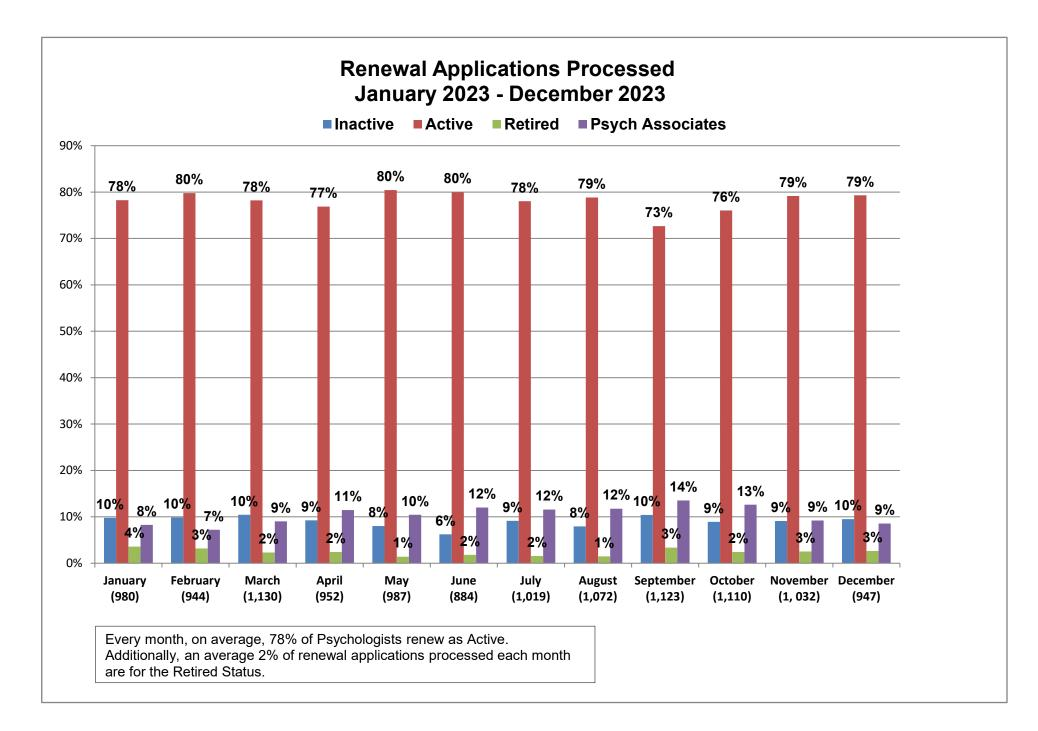
Action Requested:

These items are for information purposes only. No action requested

Attachments:

Attachment A: Online vs. Mailed in Renewals Processed Attachment B: Psychologist and Psychological Associate Renewal Applications Processed: January 2023 – December 2023 Attachment C: CE/CPD Audits: June 2023 – December 2023





Continuing Education Audits June 2023 - December 2023

| Month | Total # of Licensees Selected for Audit: | % Passed: | % Deficient | % Not Yet Received: | % Failed: |
|-----------|---|--------------|----------------|---------------------------|--------------|
| June | 18 | 89% | 0% | 0% | 11% |
| July | 24 | 96% | 0% | 0% | 4% |
| August | 20 | 90% | 0% | 0% | 10% |
| September | 25 | 84% | 12% | 0% | 4% |
| October | 25 | 28% | 52% | 20% | 0% |
| November | 25 | 4% | 0% | 32% | 0% |
| December | 20 | 25% | 0% | 75% | 0% |
| Totals: | 157 | 58% | 10% | 18% | 4% |

Of the total of 157 audits sent out, the current pass rate is 58% with 18% not yet received.



MEMORANDUM

| DATE | 02/02/2024 |
|---------|---|
| ТО | Licensure Committee |
| FROM | Lavinia Snyder Examination Coordinator |
| SUBJECT | Agenda 5 (c) Examination Report |

2023 Examination Statistics

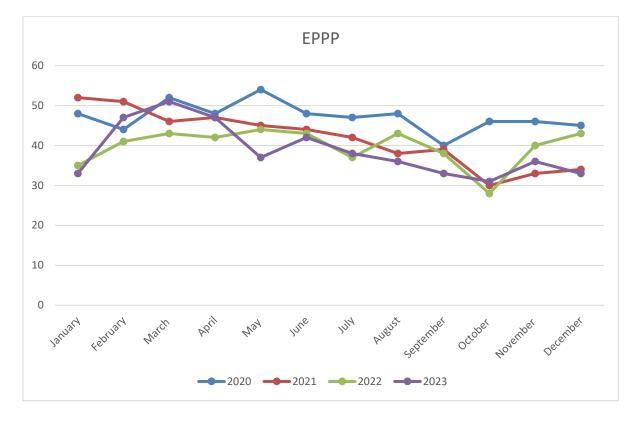
EPPP Monthly Examination Statistics for January to December 2023

The Examination from Professional Practice in Psychology (EPPP) is the national exam developed by the Association for Provincial and Psychology Boards (ASPPB) and administered by Pearson Vue. The exam test candidates' general knowledge in psychology. EPPP is one of the required exams for licensure in CA.

For 2023 the overall pass rate is 39.22% with an overall first-time pass rate 59.88%. First time pass rate tends to be higher than overall pass rates.

| Month | # of | # | % Passed | Total First | First Time | % First Time |
|-----------|------------|--------|----------|-------------|------------|--------------|
| | Candidates | Passed | | Timers | Passed | Passed |
| | | | | | | |
| January | 116 | 39 | 33.62% | 57 | 32 | 56.14% |
| February | 126 | 59 | 46.83% | 65 | 41 | 63.08% |
| March | 166 | 85 | 51.20% | 91 | 67 | 73.63% |
| April | 186 | 88 | 47.31% | 94 | 66 | 70.21% |
| May | 194 | 72 | 37.11% | 95 | 57 | 60.00% |
| June | 137 | 61 | 44.53% | 60 | 39 | 65.00% |
| July | 179 | 68 | 37.99% | 90 | 51 | 56.67% |
| August | 174 | 62 | 35.63% | 79 | 42 | 53.16% |
| September | 129 | 42 | 32.56% | 44 | 24 | 54.55% |
| October | 139 | 43 | 30.94% | 56 | 21 | 37.50% |
| November | 112 | 40 | 35.71% | 43 | 26 | 60.47% |
| December | 132 | 43 | 32.58% | 46 | 25 | 54.35% |
| Totals | 1,790 | 702 | 39.22% | 820 | 491 | 59.88% |

EPPP Examination Statistics



The chart below depicts pass rate statistics of the EPPP for the past three years. We have an average pass rate between 30% to 50%.

CPLEE Monthly examination statistics for January to December 2023

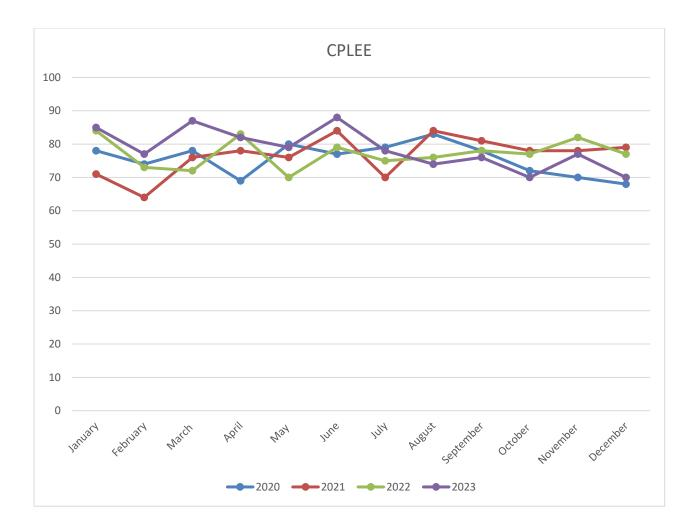
The California Psychology Laws and Ethics Exam (CPLEE) is a state-owned exam developed by the Department of Consumer Affairs, Office of Professional Examination Services (OPES) and administered by PSI, Inc.

The exam test candidates on their knowledge of APA Code of Conduct and the Board's laws and regulations. For the year 2023, the overall pass rate is 78.85% and the overall first-time pass rate is at 80.17%.

| Month | # of | # | % | Total First | First Time | % First Time | | |
|-----------|------------|--------|--------|-------------|------------|--------------|--|--|
| | Candidates | Passed | Passed | Timers | Passed | Passed | | |
| | | | | | | | | |
| January | 54 | 46 | 85.19% | 41 | 34 | 82.93% | | |
| February | 75 | 58 | 77.33% | 46 | 38 | 82.61% | | |
| March | 84 | 73 | 86.90% | 68 | 59 | 86.76% | | |
| April | 61 | 50 | 81.97% | 44 | 35 | 79.55% | | |
| May | 66 | 52 | 78.79% | 53 | 42 | 79.25% | | |
| June | 134 | 118 | 88.06% | 124 | 109 | 87.90% | | |
| July | 88 | 69 | 78.41% | 73 | 63 | 86.30% | | |
| August | 101 | 75 | 74.26% | 82 | 66 | 80.49% | | |
| September | 98 | 76 | 77.55% | 82 | 63 | 76.83% | | |
| October | 87 | 61 | 70.11% | 65 | 46 | 70.77% | | |
| November | 77 | 59 | 76.62% | 54 | 41 | 75.93% | | |
| December | 87 | 61 | 70.11% | 75 | 51 | 68.00% | | |
| Totals | 1,012 | 798 | 78.85% | 807 | 647 | 80.17% | | |

CPLEE Examination Statistics

The CPLEE pass rate for the past three years is more consistent with no noticeable deviation. We have a higher pass rate than the EPPP. Pass rate ranges between 64% to 88%.





California Board of **PSYCHOLOGY**

Factors That Affect California Pass Rates for the Examination for Professional Practice in Psychology

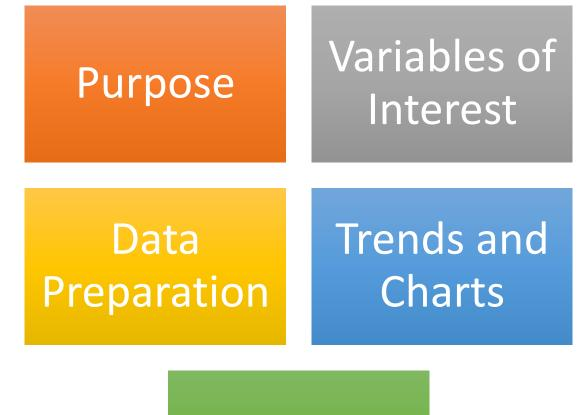
Robert Calvert, PhD, Senior Statistician

Heidi Lincer, PhD, Chief

February 2, 2024



Overview



Questions





About OPES and our purpose today





Variables of Interest

APA

Schools were coded as APA-accredited or not. Note that all online schools are not APAaccredited.

School

School used by candidate to qualify for examination.

Alliant

Schools were coded as either affiliated with Alliant or not.

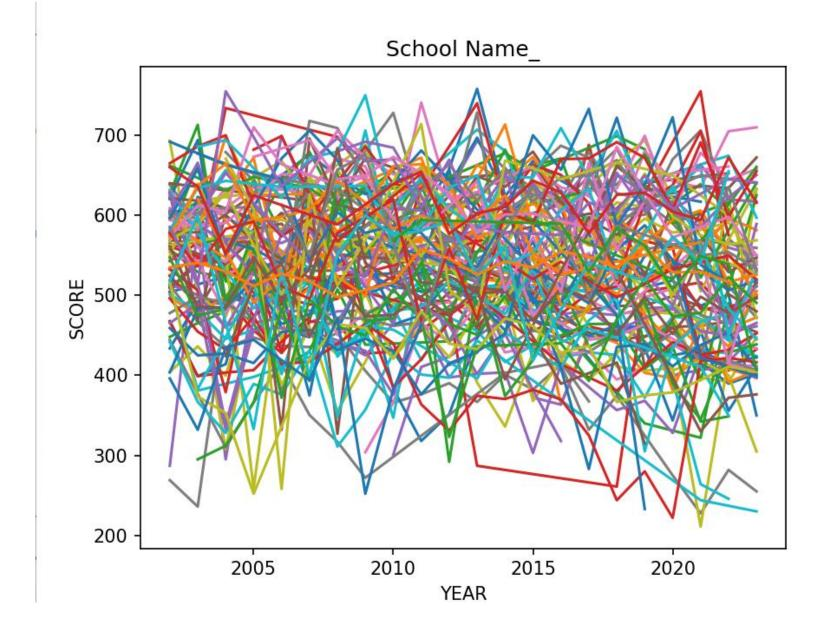
Age

The candidates were separated into 8 even age categories by attempt.

Degree

Degree earned (PhD, PsyD, and EdD).

Where We Started



Data Preparation

- Removed scores <= 200
- Removed entries with missing birth date, school score, or degree
- Removed entries with clearly incorrect information (e.g., birth date in the future)
- Consolidated degree codes (PSYD1 = PDSYD)
- Combined schools that had changed their names
- Added school information



Types of Analysis

First Attempt

This counts only a candidate's first attempt at the examination.

Candidate Best

This is the highest score a candidate received regardless of the number of times they attempted the examination.

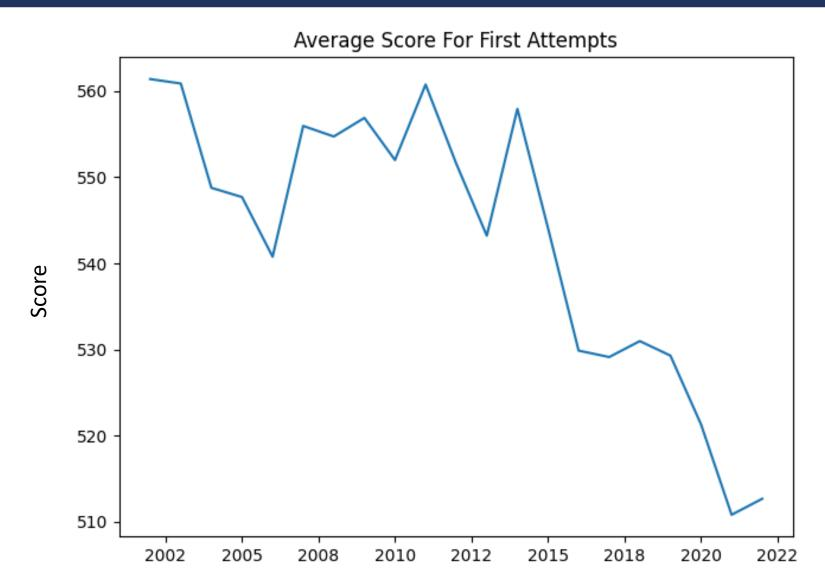
Attempt

This section counts every time a candidate receives an examination score above 200, which is the score given to an empty submission.

Historical Trends - Scores



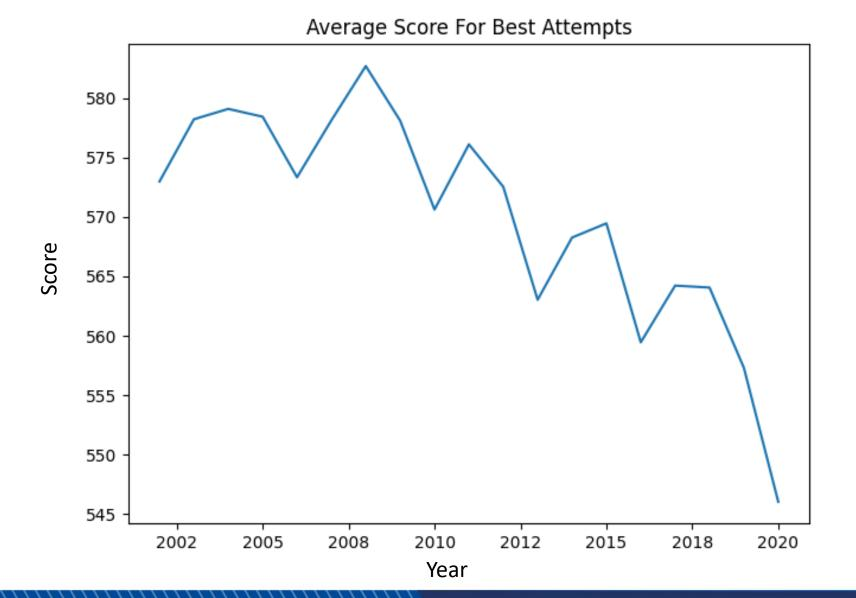
Office of Professional Examination Services



Year

Office of Professional Examination Services

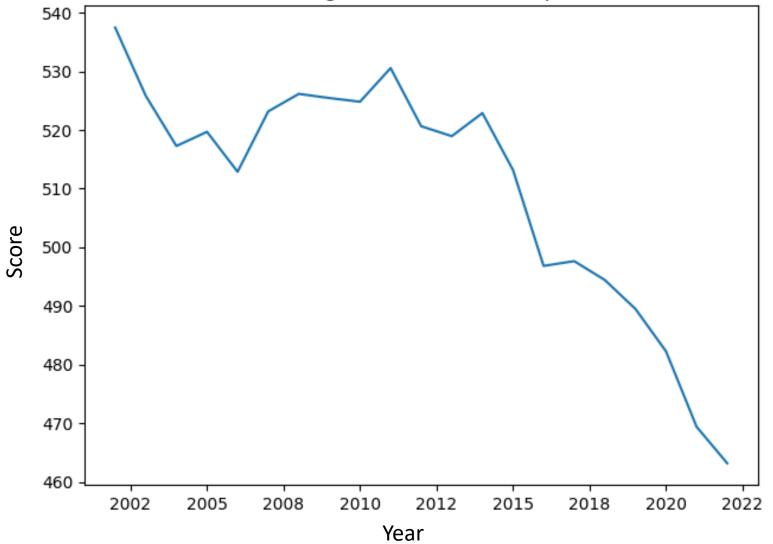
FORNIA DEPARTMENT OF







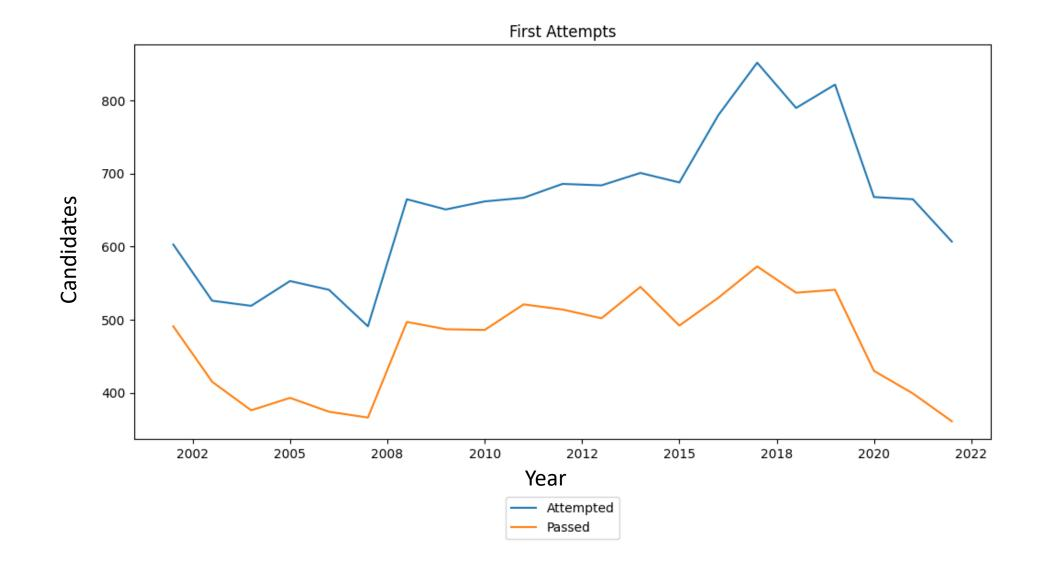
Average Score For All Attempts



Historical Trends - Attempts

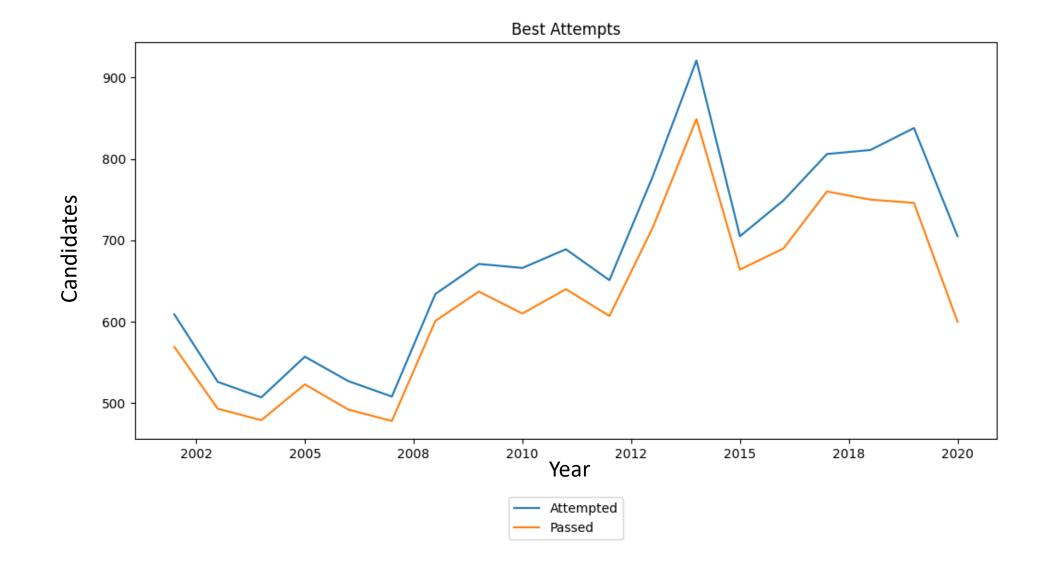






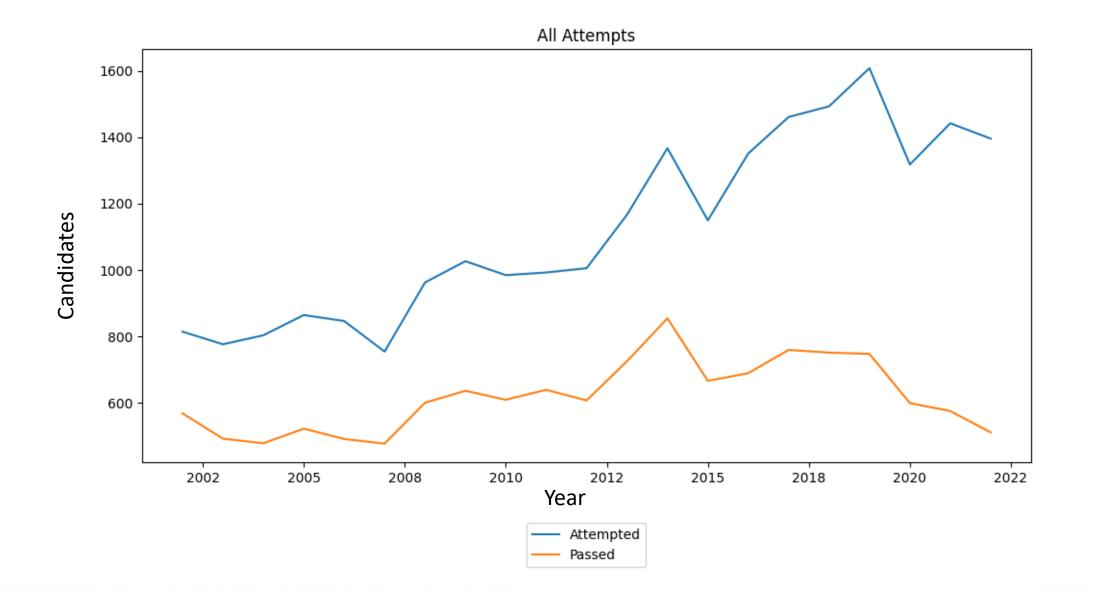








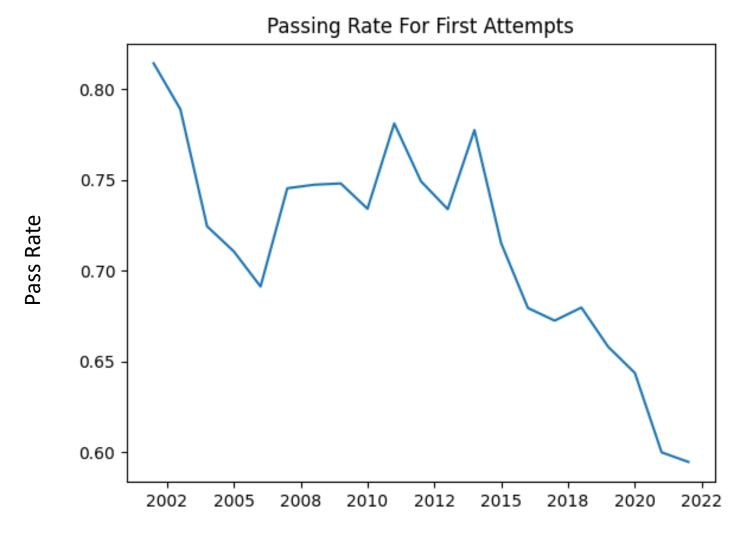




Historical Trends – Pass Rate





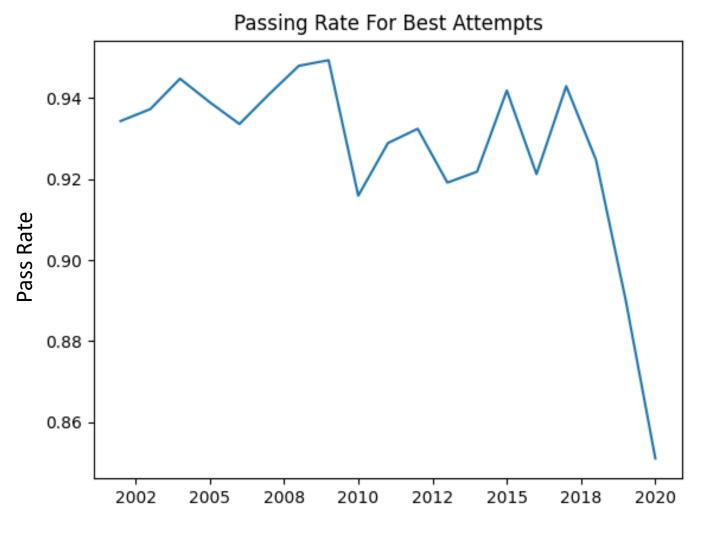


Year



ORNIA DEPARTMENT OF

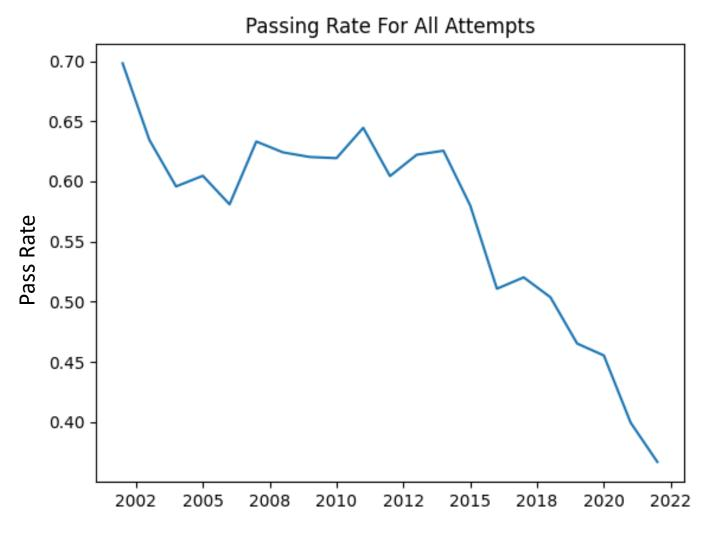




Year







Year



General Observations

Candidates

Pass Rate

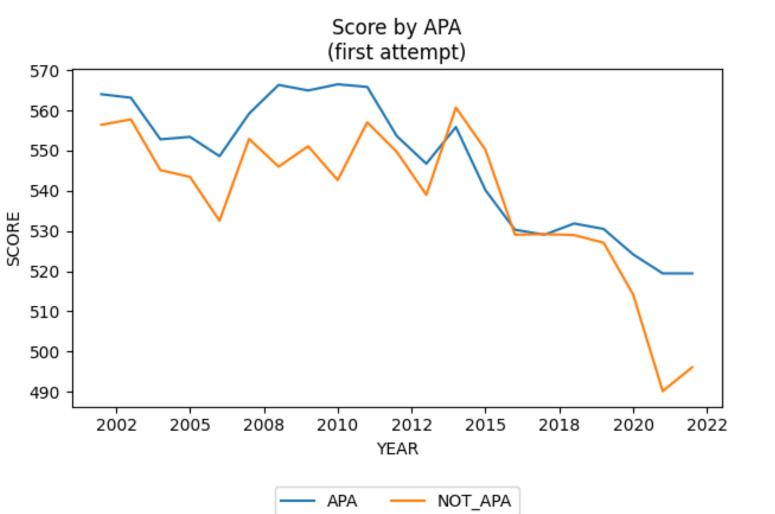
Score

The number of candidates has increased over time.

The pass rate has decreased over time. However, nearly 85% of candidates eventually pass. The average score for the examination has decreased over time.

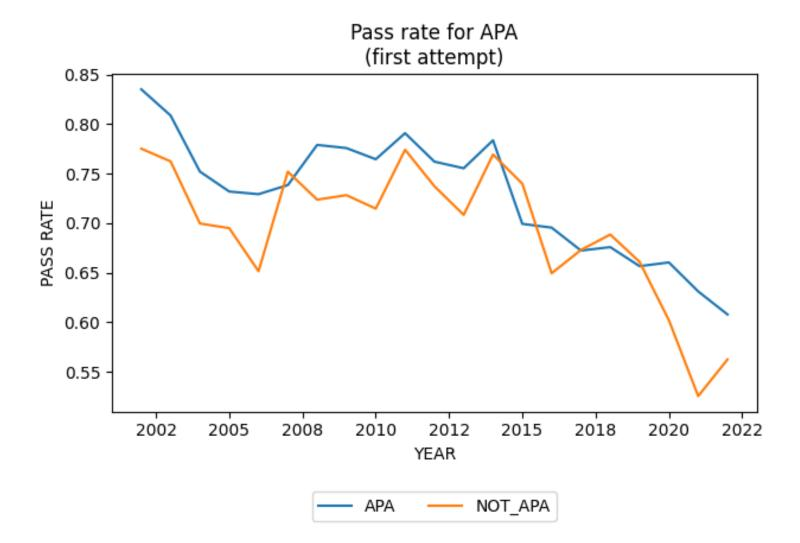
APA Accreditation





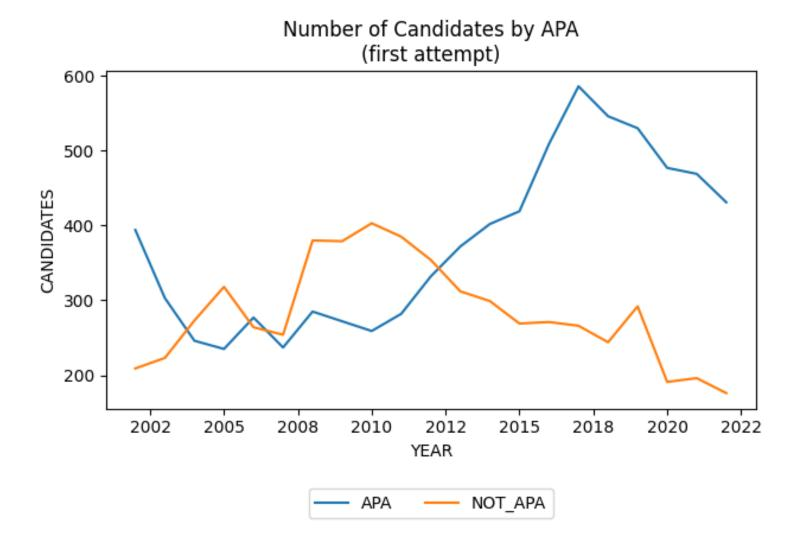






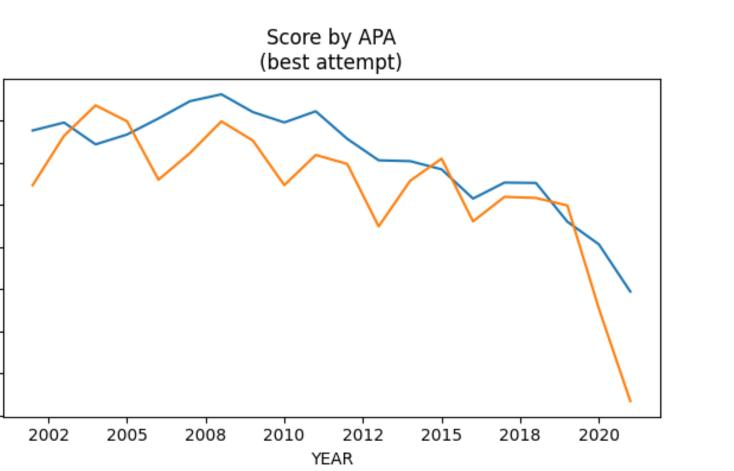






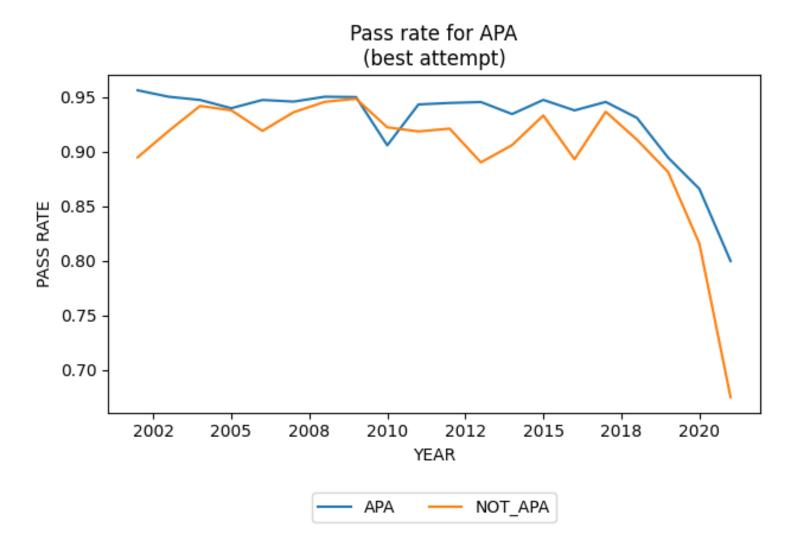


SCORE



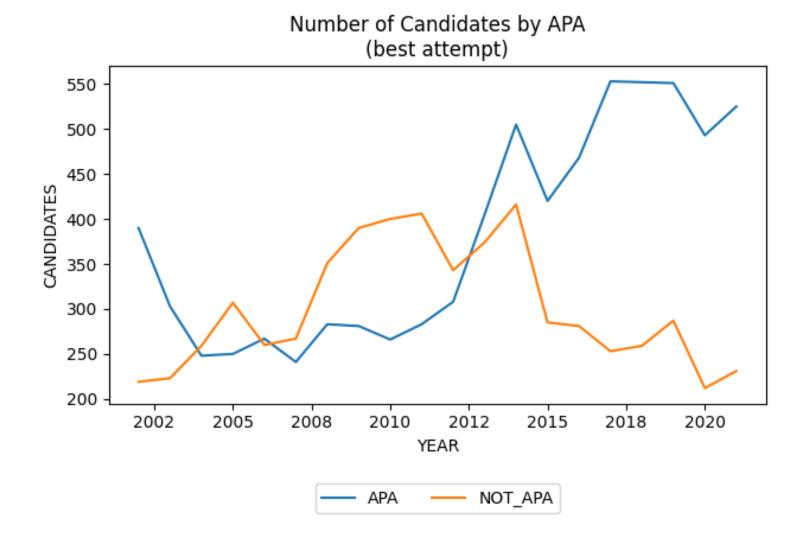






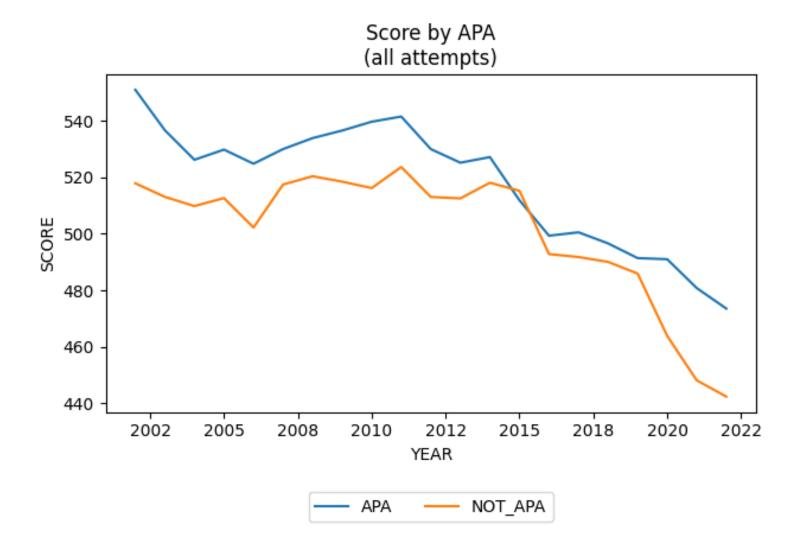






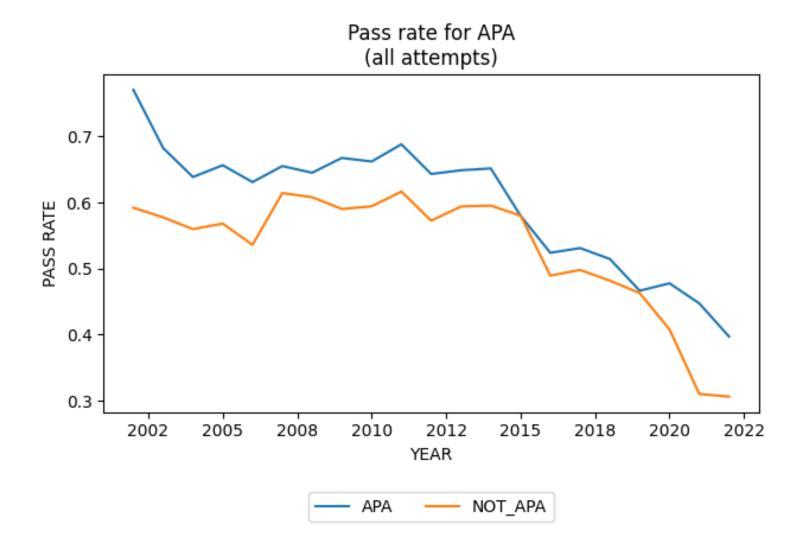






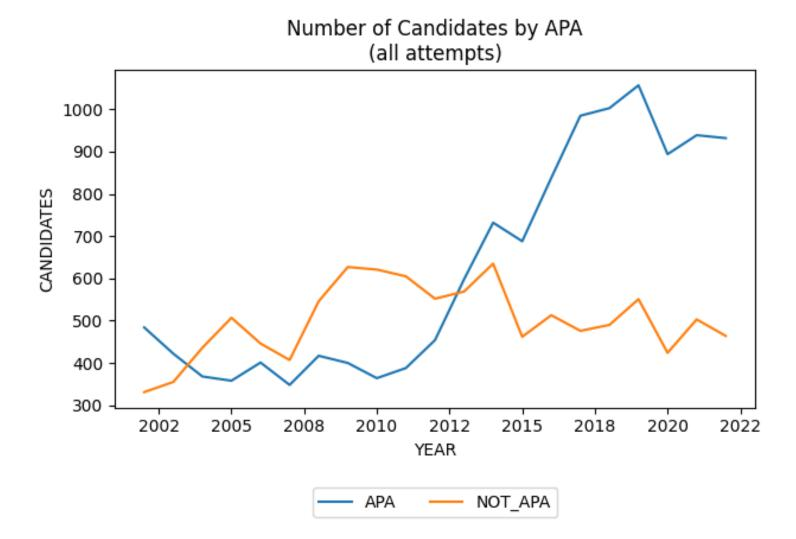
















APA Observations

Relationship

Scores from candidates attending APA-accredited programs are slightly better than those for non-APA-accredited programs, but eventual pass rates are very close.

Trend

As time passed, performance decreased for all groups.

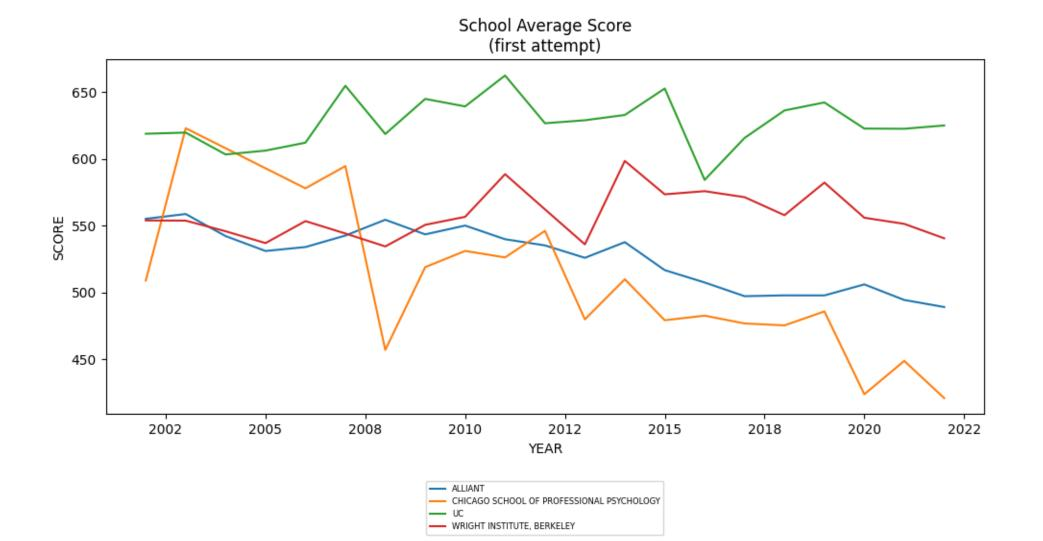
Candidates

Most candidates attend APA-accredited programs.

Schools

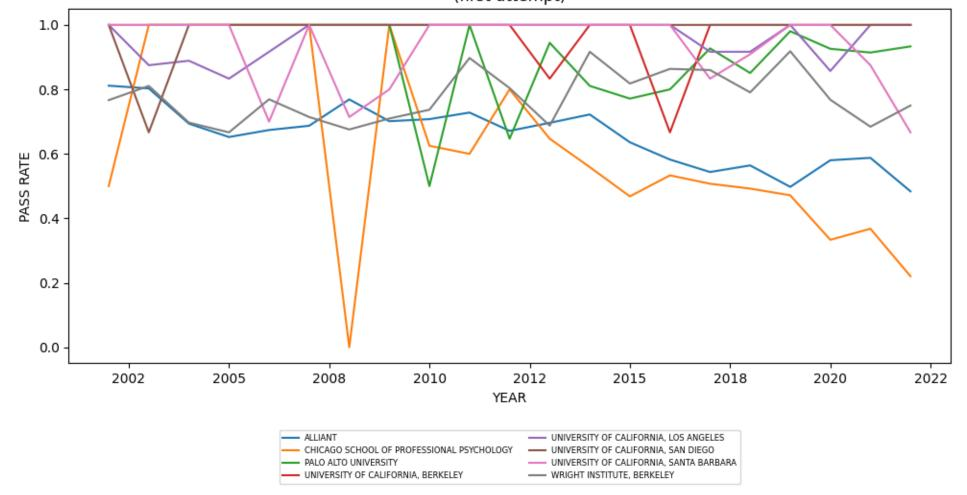








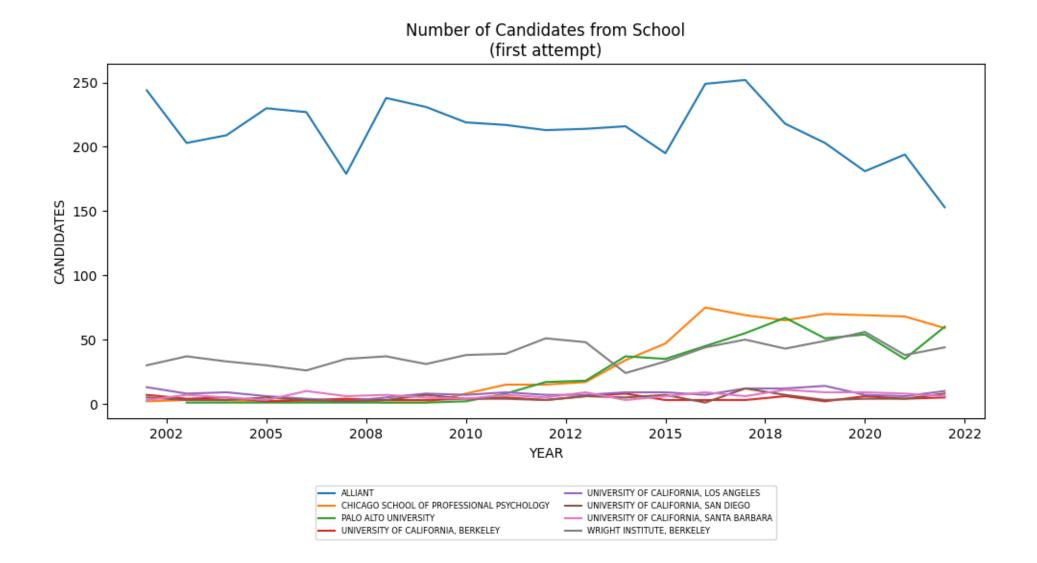
School Pass Rate (first attempt)





CALIFORNIA DEPARTMENT OF

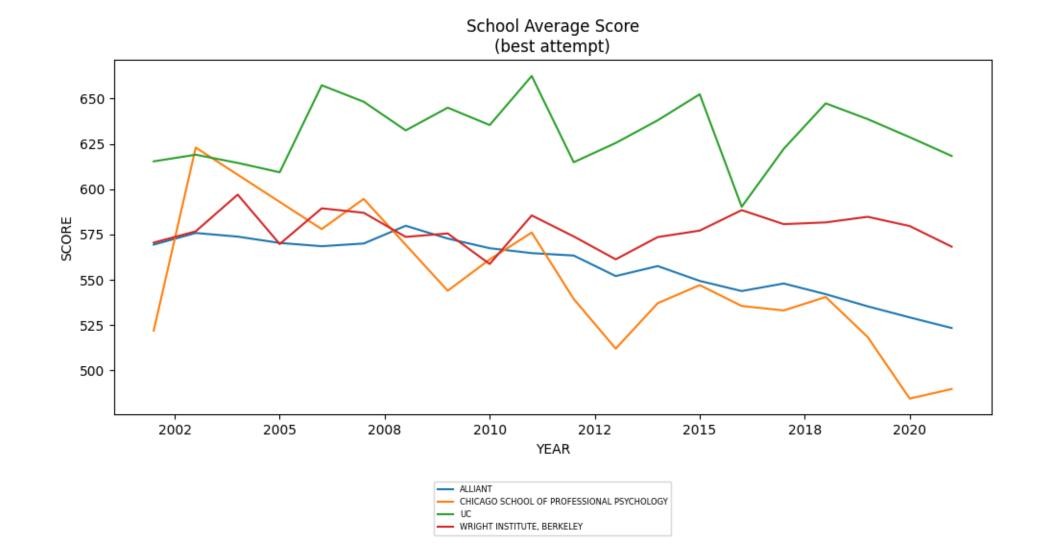






ALIFORNIA DEPARTMENT OF

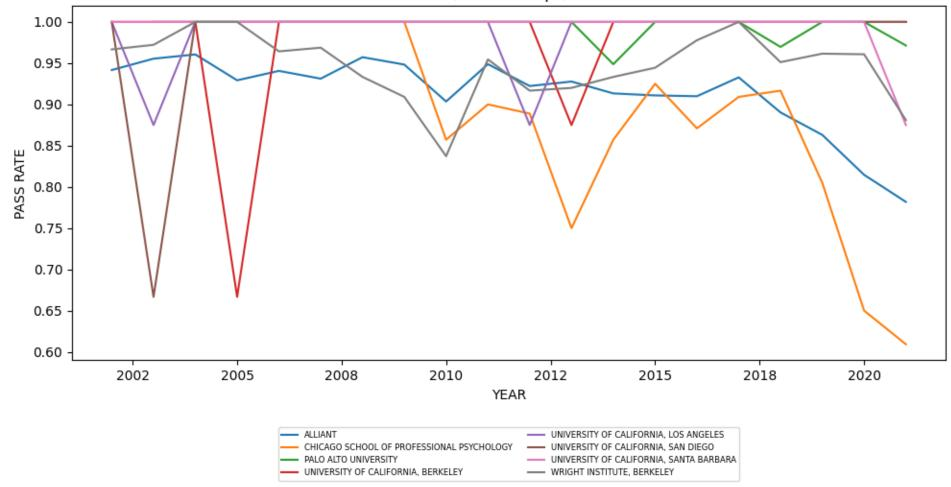






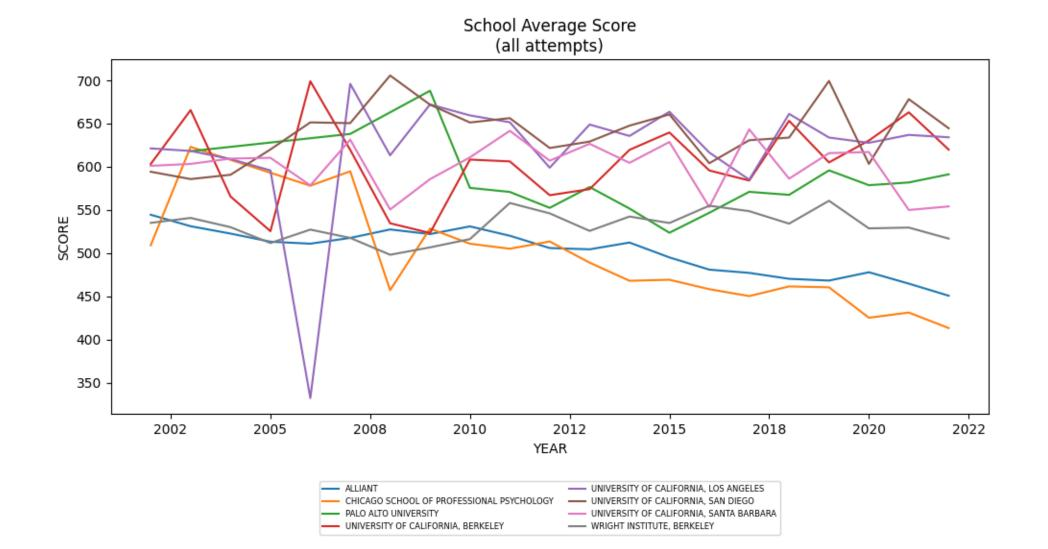


School Pass Rate (best attempt)











School Observations

Relationship

There is a clear relationship between school and performance on the examination.

Trend

As time passes, some schools' performance changes, while other schools' performance remains consistently high.

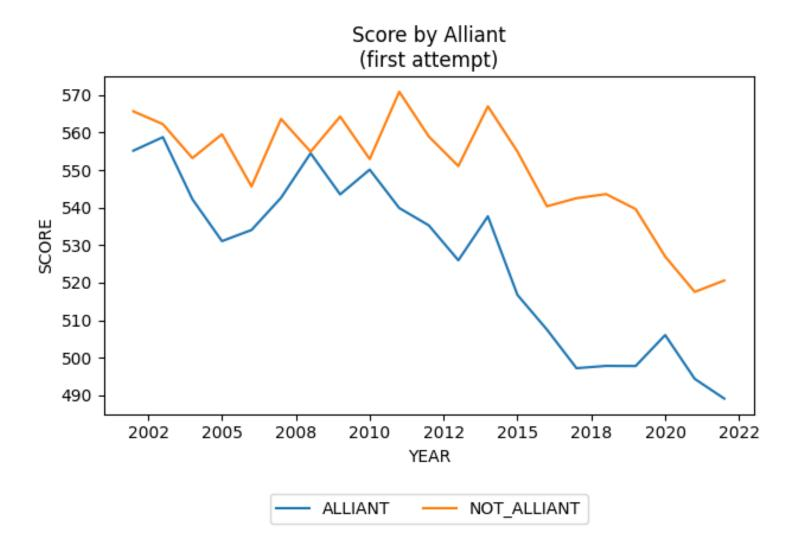
Candidates

Alliant has more students than the next 5 largest schools. All UC schools combined account for approximately 30 attempts per year.

Alliant

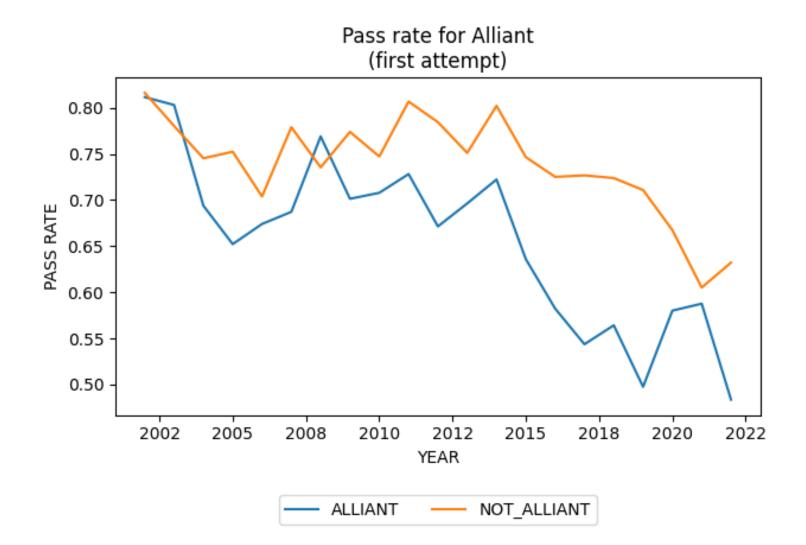








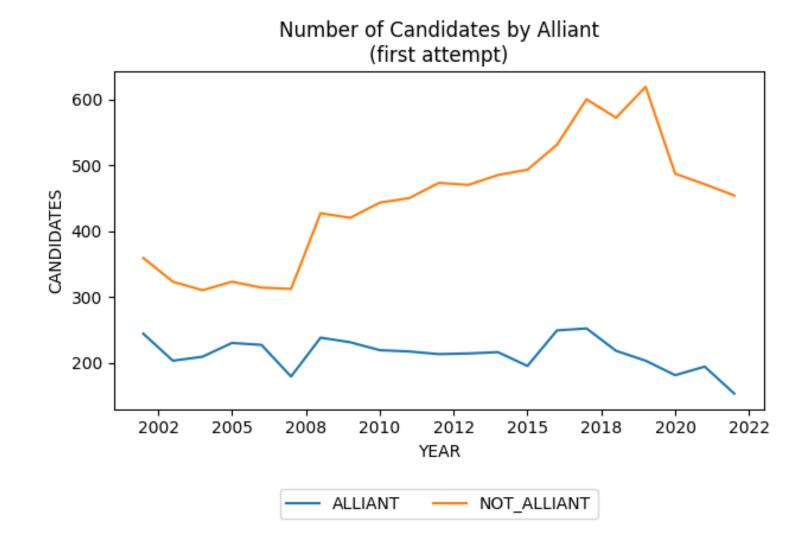






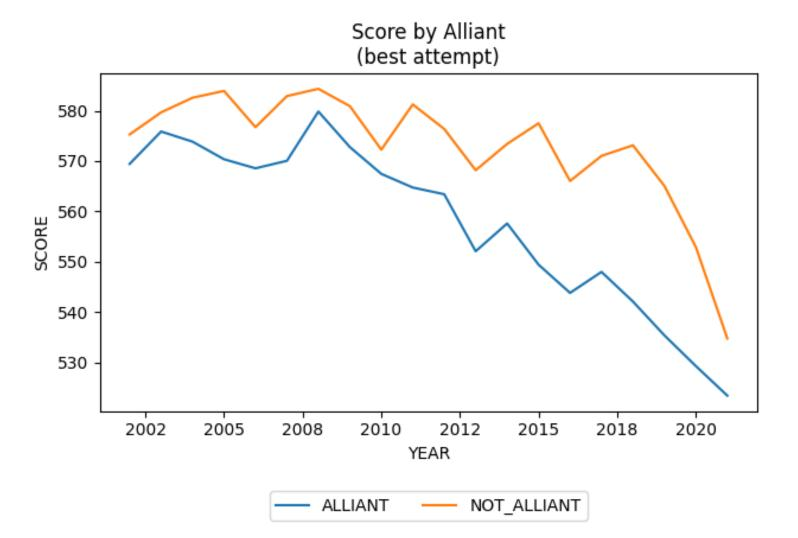
IFORNIA DEPARTMENT OF







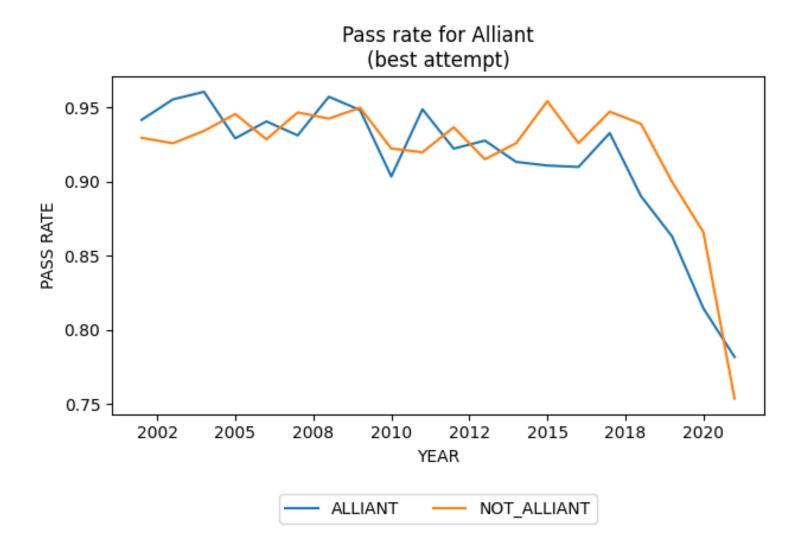




 $\Lambda\Lambda$

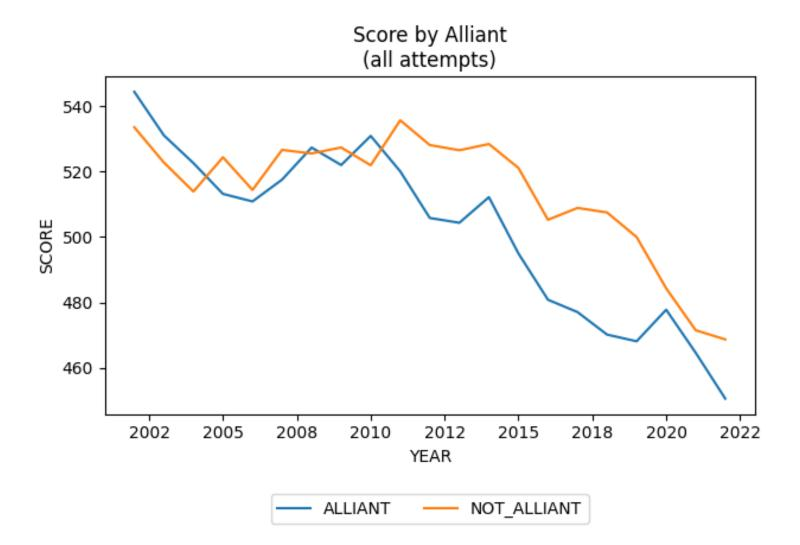






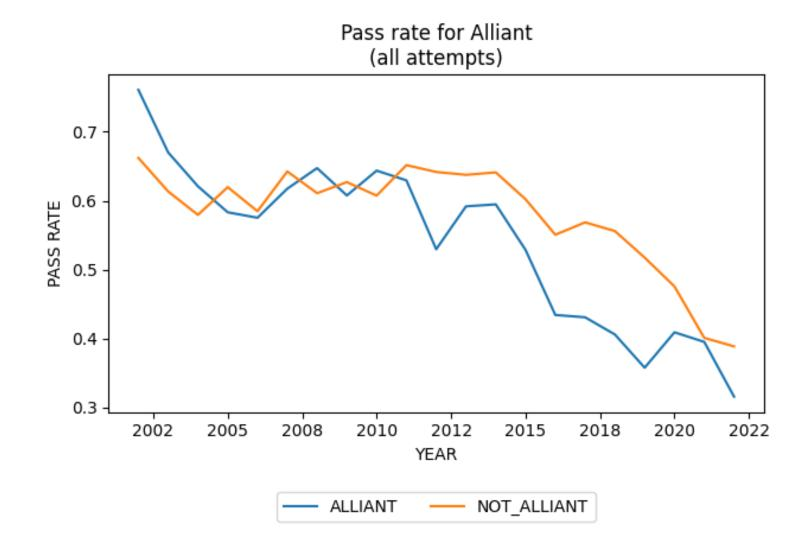














Alliant Observations

Relationship

Trend

Candidates

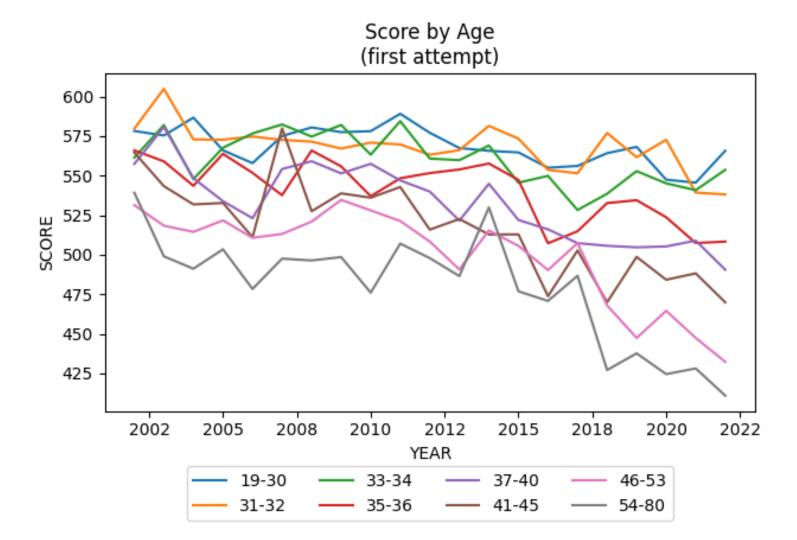
The comparison between Alliant and Non-Alliant shows a slight benefit to Non-Alliant schools. As time passed, performance decreased for both groups.

Alliant has decreased its proportion of first-time attempts over time.



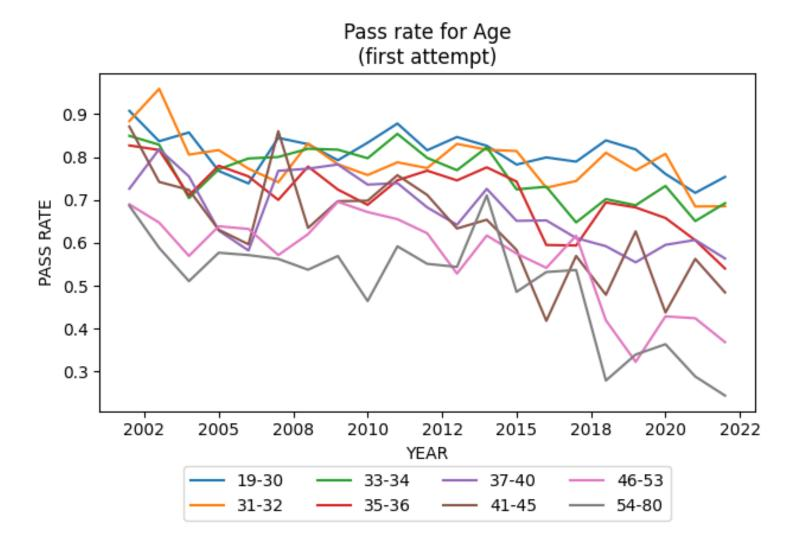






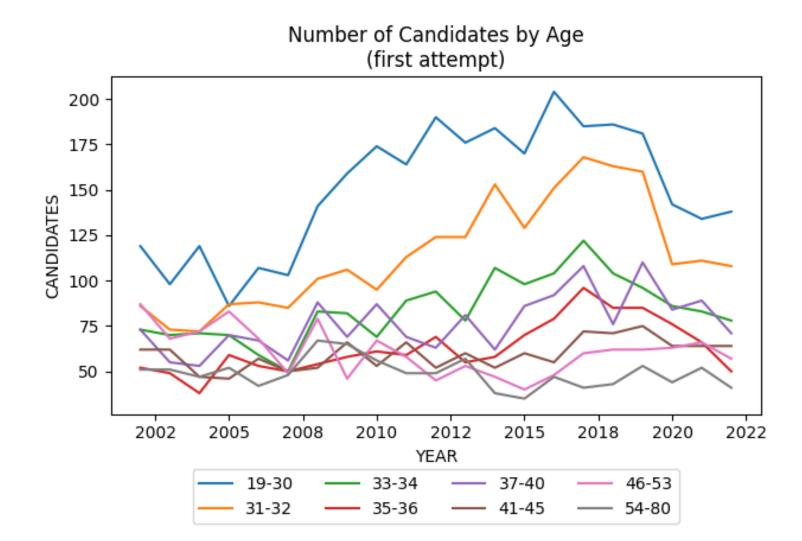






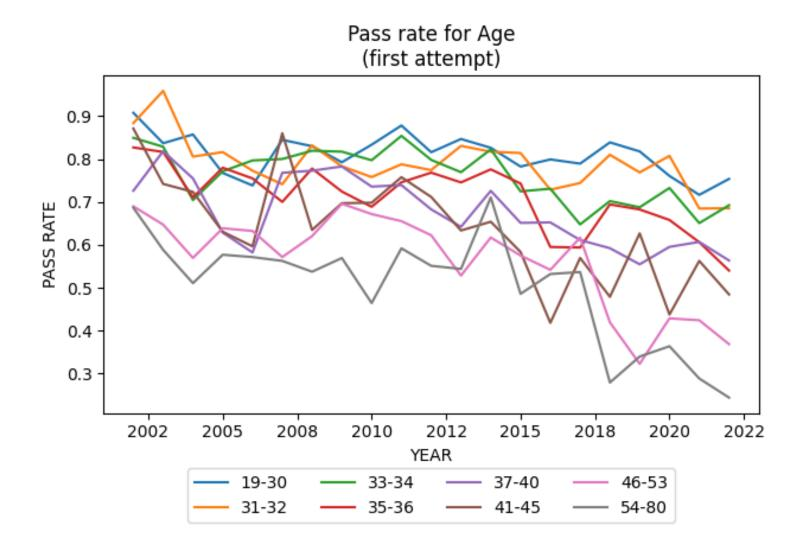






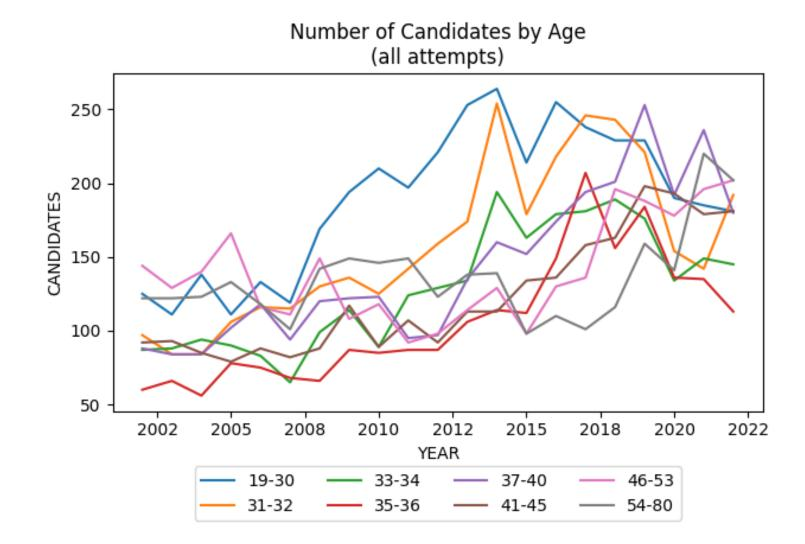






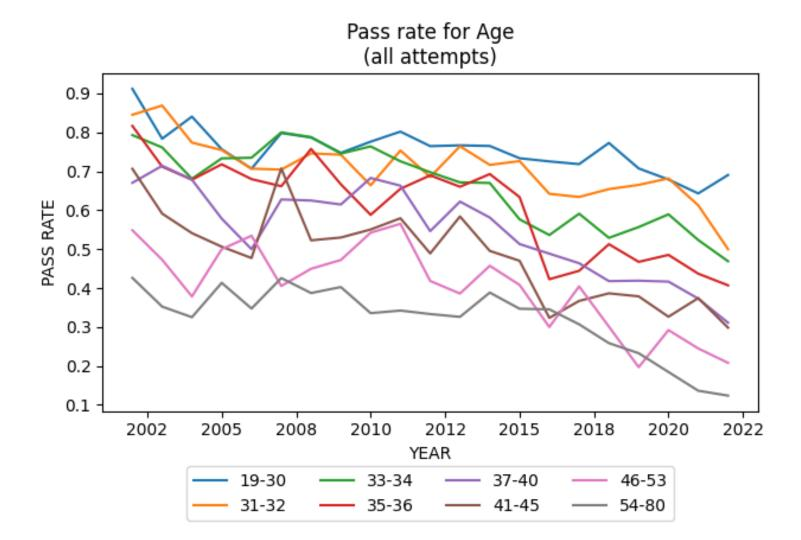














Age Observations

Relationship

As age increases overall, score tends to decrease.

Trend

As time passed, performance decreased for all groups. The number of candidates decreases as age increases.

Bias

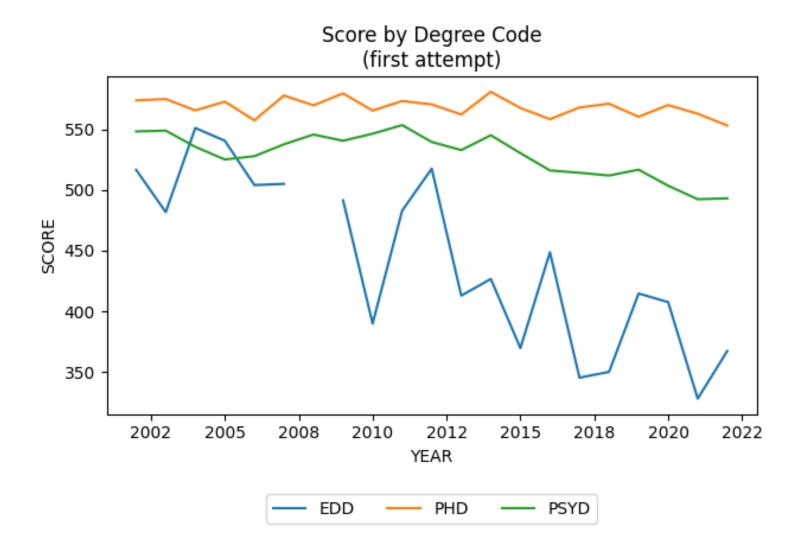
Difference isn't bias.

There is a difference by age, but more analysis is needed to establish bias.





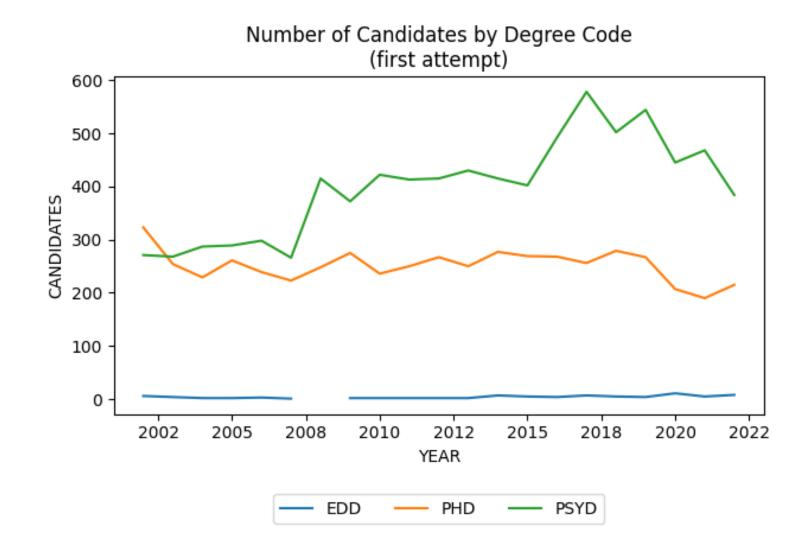






LIFORNIA DEPARTMENT OF







Degree Observations

Relationship

Trend

PhD scores higher than PsyD, which scores higher than EdD. The sample size for EdD is small. As time passed, performance decreased for all groups.

Summary

- There is evidence the test has changed over time.
- The school a candidate attends is a strong predictor of examination performance.
- Most candidates attend APA-accredited programs. These candidates perform slightly better than those attending non-APA-accredited programs.
- Older candidates pass the examination at lower rates, and account for a large proportion of the recent attempts.
- Degree type has become a stronger predictor of success as time has passed, but PhD and PsyD are still similar.







MEMORANDUM

| DATE | January 18, 2024 |
|---------|---|
| то | Committee Members |
| FROM | Stephanie Cheung Licensing Manager |
| SUBJECT | Agenda Item 7 Barriers to Telehealth Survey Follow-Up: Review Competency Requirements for Doctoral Programs, Training Settings, and Supervised Experience |

Background:

At the 2023 November Board meeting, the Board voted to assign to the Licensure Committee the task of reviewing competency requirements for doctoral programs, training settings, and supervised experience within the context of the Barriers to Telehealth Survey results.

Please find the survey results within the <u>meeting materials</u> for the 2023 November Board meeting from page 161 thru 611 for reference if needed.

Action Requested:

Discuss and recommend the content areas for further review for the next Licensure Committee meeting in July.