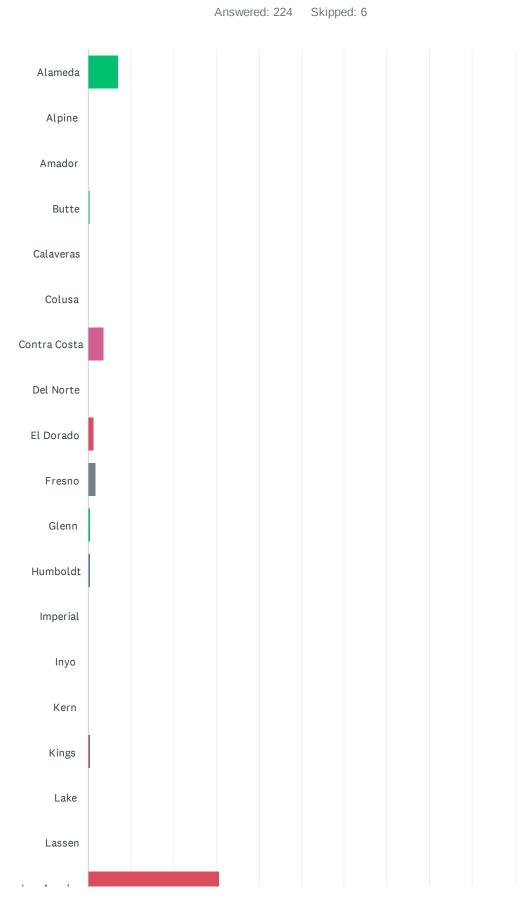


ANSWER CHOICES	RESPONSES	
Client of psychological services	35.09%	80
Prospective client for psychological services	3.51%	8
Advocate for psychological services	26.32%	60
Other (please specify)	35.09%	80
TOTAL		228

#	OTHER (PLEASE SPECIFY)	DATE
1	Clinical Psychologist	7/10/2023 7:28 PM
2	Clinical Therapist	7/7/2023 10:24 AM
3	Mental health provider	7/5/2023 3:56 PM
4	neuropsychologist	7/4/2023 5:08 PM
5	clinical psychologist (provider)	7/3/2023 7:27 PM
6	Provider and client	7/2/2023 8:22 AM
7	Provider of psychological services	6/30/2023 7:48 PM
8	Clinical psychologist	6/30/2023 5:10 PM
9	Provider of psychological services	6/30/2023 11:39 AM
10	Psychologist	6/28/2023 10:34 PM
11	Psychologist	6/28/2023 3:39 PM

12	Psychologist	6/28/2023 10:43 AM
13	Psychologist	6/28/2023 12:40 AM
14	Provider of psychological services	6/27/2023 8:48 PM
15	Clinical Psychologist	6/27/2023 5:56 PM
16	Psychologist	6/27/2023 5:48 PM
17	psychotherapist	6/27/2023 4:58 PM
18	licensed psychologist	6/27/2023 9:58 AM
19	Psychologist	6/27/2023 8:38 AM
20	therapist	6/27/2023 8:27 AM
21	Psychologist	6/27/2023 8:17 AM
22	Psychologist	6/27/2023 7:05 AM
23	Psychological	6/26/2023 8:49 PM
24	Psychologist	6/26/2023 7:07 PM
25	provider	6/26/2023 6:29 PM
26	Psychologist	6/26/2023 6:29 PM
27	Licensed Clinical Psychologist who uses telehealth	6/26/2023 5:56 PM
28	licensed psychologist	6/26/2023 5:40 PM
9	Provider of psych services	6/26/2023 5:29 PM
80	Psychologist providing telehealth services	6/26/2023 4:28 PM
31	Psychologist	6/26/2023 4:26 PM
32	licensed psychology	6/26/2023 4:25 PM
3	telehealth provider	6/26/2023 4:24 PM
34	Registered Psyc Associate	6/26/2023 4:06 PM
35	Clinical Psychologist	6/26/2023 3:52 PM
36	Psychologist	6/26/2023 3:47 PM
37	psychologist	6/26/2023 3:13 PM
88	enjoy the richness if the new medium	6/26/2023 3:09 PM
39	Psychologist offering telehealth	6/26/2023 3:06 PM
10	Licensed psychologist in private practice	6/26/2023 2:46 PM
11	Psychologist	6/26/2023 2:36 PM
12	Licensed Psychologist and Provider of Psych Services	6/26/2023 2:35 PM
13	Clinician	6/26/2023 2:22 PM
14	Retired California psychologist whose practice was negatively impacted by the COVID shut down	6/26/2023 2:14 PM
15	Retired psychologist	6/26/2023 2:04 PM
16	Psychologist	6/26/2023 1:59 PM
17	Psychologist	6/26/2023 1:57 PM
18	provider of psychological services	6/26/2023 1:35 PM
19	Psychologist	6/26/2023 1:33 PM

50	Both provider and client of psychological services	6/26/2023 1:28 PM
51	Psychologist	6/26/2023 1:26 PM
52	Provider	6/26/2023 1:16 PM
53	clinican	6/26/2023 1:15 PM
54	Psychologist	6/26/2023 1:09 PM
55	Therapist	6/26/2023 1:09 PM
56	Clinician	6/26/2023 1:09 PM
57	Both a client and a provider	6/26/2023 1:07 PM
58	Psychologist	6/26/2023 1:03 PM
59	Neuropsychologist	6/26/2023 1:02 PM
60	Provider	6/26/2023 1:00 PM
61	LMFT	6/26/2023 1:00 PM
62	provider	6/26/2023 12:54 PM
63	Provider of psychological services	6/26/2023 12:51 PM
64	psychologist	6/26/2023 12:50 PM
65	psychologist	6/26/2023 12:50 PM
66	Provider of telehealth psychological services.	6/26/2023 12:50 PM
67	Licensed clinical psychologist	6/26/2023 12:50 PM
68	Psychologist	6/26/2023 12:49 PM
69	Provider	6/26/2023 12:49 PM
70	clinican	6/26/2023 12:49 PM
71	psychologist	6/26/2023 12:48 PM
72	psychologist	6/26/2023 12:44 PM
73	Psychologist	6/26/2023 12:44 PM
74	Psychologist	6/26/2023 12:44 PM
75	psychologist	6/26/2023 12:44 PM
76	provider	6/26/2023 12:43 PM
77	Therapist	6/26/2023 12:43 PM
78	provider	6/26/2023 12:43 PM
79	Psychologist	6/26/2023 12:43 PM
80	Psychologist	6/26/2023 12:42 PM



Q2 In which California County do you reside?

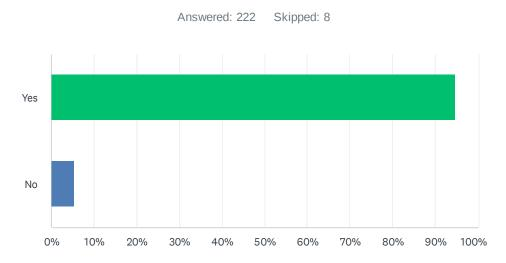




Alameda7.14%16Appre0.00%0.00Amador0.00%0.00Butre0.00%0.00Calaveras0.00%0.00Coltas Costa0.00%0.00Del Nore0.00%0.00El Dorado1.34%0.00Fesno1.34%0.00Humboldi0.45%0.00Humboldi0.00%0.00Kinga0.00%0.00Kinga0.00%0.00Kaspe0.00%0.00Kaspe0.00%0.00Kaspe0.00%0.00Kaspe0.00%0.00Marinosa0.00%0.00 </th <th>ANSWER CHOICES</th> <th>RESPONSES</th> <th></th>	ANSWER CHOICES	RESPONSES	
Amador 0.00% 0 Butte 0.45% 0 Calavaras 0.00% 0 Colusa 3.57% 8 Del Norte 0.00% 0 El Dorado 1.34% 3 Fresno 1.79% 4 Glenn 0.45% 1 Hunboldt 0.45% 1 Hunboldt 0.00% 0 Inyo 0.00% 0 Krags 0.00% 0 Kandor 0.00% 0 Kango 0.00% 0 Madora 0.00% 0 Kango 0.00% 0 Madora 0.00% 0 Madora 0.00% 0 Kango 0.00% 0	Alameda	7.14%	16
Buile 0.45% 1 Buile 0.65% 0 Calaveras 0.00% 0 Colusa 0.00% 0 Colusa 0.00% 0 Del Nore 0.00% 0 El Dorado 1.34% 3 Fresno 1.79% 4 Gienn 0.45% 1 Humboldt 0.45% 1 Ingerial 0.00% 0 Kango 0.45% 1 Lake 0.00% 0 Madrea 0.00% 0 Mariona 3.57% 3 Mariona 0.00% 0 Mariona 0.00% 0 Mariona 0.00% 0 Mariona 0.00%	Alpine	0.00%	0
Calaveras 0.00% 0 Colusa 0.00% 0 Colusa 3.57% 0 Del Nore 0.00% 0 El Dorado 1.34% 0 Fresno 1.79% 0 Glenn 0.05% 0 Humbóld 0.45% 1 Imperial 0.00% 0 Kran 0.00% 0 Kasen 0.00% 0 Kasen 0.00% 0 Kasen 0.00% 0 Marin 3.57% 0 Marinosi 0.00% <	Amador	0.00%	0
Colusa 0.00% 0 Colusa 3.57% 8 Colusa 3.57% 8 Del Nore 0.00% 0 El Dorado 1.34% 3 Fresno 1.79% 4 Glenn 0.45% 1 Humboldt 0.45% 1 Imperial 0.00% 0 Krings 0.45% 1 Lake 0.00% 0 Lasen 0.00% 0 Marino 3.57% 8 Mariposa 0.00% 0 Modoc 0.00% 0 Modoc 0.00% 0 Marino 3.57% 8 Mariposa 0.00% 0 Modoc 0.00% 0 Marino 0.00% 0 <td>Butte</td> <td>0.45%</td> <td>1</td>	Butte	0.45%	1
Contra Costa 3.57% 8 Del Norte 0.00% 0 El Dorado 1.34% 3 Fresno 1.79% 4 Glenn 0.45% 1 Hurboldt 0.45% 1 Imperial 0.00% 0 Krags 0.00% 0 Kags 0.00% 0 Lake 0.00% 0 Lasen 0.00% 0 Mariposa 0.86% 3 Mariposa 0.00% 0 Mortery 0.00% 0 Mortery 0.00% 0 Maria 3.57% 3 Mariposa 0.00% 0 Mortery 0.00% 0 Mortery 0.89% 2 Napa 0.45% 1 Napa 0.45% 1 Napa 0.45% 1 Napa 0.45% 1 Napa 0.46% 1 </td <td>Calaveras</td> <td>0.00%</td> <td>0</td>	Calaveras	0.00%	0
Del Norre 0.00% 0 El Dorado 1.34% 3 Fresno 1.79% 4 Glenn 0.45% 1 Humboldt 0.45% 1 Imperial 0.00% 0 Inyo 0.00% 0 Kern 0.00% 0 Kings 0.45% 1 Lake 0.00% 0 Lasen 0.00% 0 Marin 3.57% 8 Mariposa 0.00% 0 Mortocino 0.00% 0 Mortocino 0.00% 0 Mariposa 0.00% 0 Mortocino 0.00%	Colusa	0.00%	0
El Dorado 1.34% 3 Fresno 1.79% 4 Glenn 0.45% 1 Hunboldt 0.45% 1 Imperia 0.00% 0 Inyo 0.00% 0 Ken 0.00% 0 Kasen 0.00% 0 Lake 0.00% 0 Lassen 0.00% 0 Madera 0.00% 0 Marinosa 3.57% 8 Mariposa 0.00% 0 Modoc 0.00% 0 Modoca 0.00% 0 Monoterey 0.45% 1	Contra Costa	3.57%	8
Fresno 1.79% 4 Glenn 0.45% 1 Hunboldt 0.45% 1 Imperial 0.00% 0 Inyo 0.00% 0 Ken 0.00% 0 Lake 0.00% 0 Lake 0.00% 0 Lasen 0.00% 0 Madera 0.00% 0 Marinosa 3.57% 8 Mariposa 0.00% 0 Modoc 0.00% 0 Mono 0.00% 0 Monterey 0.89% 2 Napa 0.45% 1 Nevada 0.45% 1 Orange 0.45% 1	Del Norte	0.00%	0
Glenn 0.45% 1 Humboldt 0.45% 1 Imperial 0.00% 0 Iryo 0.00% 0 Kern 0.00% 0 Kings 0.45% 1 Lake 0.00% 0 Lassen 0.00% 0 Madera 0.00% 0 Marin 3.57% 3 Mariposa 0.00% 0 Mono 0.00% 0 Mono 0.00% 0 Mapa 0.00% 0 Mono 0.00% 0 Mono 0.00% 0 Mapa 0.45% 1 Nevada 0.45% 1 Orange 0.45% 1	El Dorado	1.34%	3
Humboldt 0.45% 1 Imperial 0.00% 0 Iryo 0.00% 0 Kern 0.00% 0 Kings 0.45% 1 Lake 0.00% 0 Lasen 0.00% 0 Madera 0.00% 0 Marin 3.57% 3 Mariposa 0.00% 0 Mono 0.00% 0 Mono 0.00% 0 Mapa 0.00% 0 Marin 3.57% 3 Marino 0.00% 0 Merced 0.00% 0 Mono 0.00% 0 Mono 0.00% 0 Mapa 0.45% 1 Nevada 0.45% 1 Orange 4.46% 1	Fresno	1.79%	4
Imperial 0.00% 0 Inyo 0.00% 0 Kern 0.00% 0 Kings 0.45% 1 Lake 0.00% 0 Lassen 0.00% 0 Madera 0.00% 0 Marinosa 3.57% 8 Mariposa 0.00% 0 Mendocino 0.00% 0 Mondo 0.00% 0 Mondo 0.00% 0 Mariposa 0.00% 0 Mondoc 0.00% 0 Mapa 0.45% 1 Orange 1.46% 10 <td>Glenn</td> <td>0.45%</td> <td>1</td>	Glenn	0.45%	1
Inyo 0.00% 0 Ken 0.00% 0 Kings 0.45% 1 Lake 0.00% 0 Lassen 0.00% 0 Kings 30.80% 0 Madera 0.00% 0 Marinosa 3.57% 8 Mariposa 0.00% 0 Mendocino 0.00% 0 Mondo 0.00% 0 Mondo 0.00% 0 Marinosa 0.00% 0 Mendocino 0.00% 0 Mondo 0.00% 0 Mondo 0.00% 0 Mondo 0.00% 0 Mapa 0.45% 1 Nevada 0.45% 1 Orange 4.46% 0	Humboldt	0.45%	1
Kem 0.00% 0 Kings 0.45% 1 Lake 0.00% 0 Lassen 0.00% 0 Los Angeles 30.80% 69 Madera 0.00% 0 Marin 3.57% 8 Mariposa 0.00% 0 Mendocino 0.00% 0 Modoc 0.00% 0 Mono 0.00% 0 Mono 0.00% 0 Napa 0.45% 1 Nevada 0.45% 1 Orange 1.34% 0	Imperial	0.00%	0
Kings 0.45% 1 Lake 0.00% 0 Lassen 0.00% 0 Los Angeles 30.80% 69 Madera 0.00% 0 Marin 3.57% 8 Mariposa 0.00% 0 Mendocino 0.00% 0 Modoc 0.00% 0 Mono 0.00% 0 Napa 0.45% 1 Nevada 0.45% 1 Placer 1.34% 3	Inyo	0.00%	0
Lake 0.00% 0 Lassen 0.00% 0 Los Angeles 30.80% 69 Madera 0.00% 0 Marin 3.57% 8 Mariposa 0.00% 0 Merced 0.00% 0 Modoc 0.00% 0 Mono 0.00% 0 Monterey 0.89% 2 Napa 0.45% 1 Orange 1.34% 30	Kern	0.00%	0
Lassen 0.00% 0 Los Angeles 30.80% 69 Madera 0.00% 0 Marin 3.57% 8 Mariposa 0.00% 0 Mendocino 0.00% 0 Moreed 0.00% 0 Moro 0.00% 0 Mono 0.00% 0 Napa 0.45% 1 Nevada 0.45% 1 Orange 1.34% 3	Kings	0.45%	1
Los Angeles 30.80% 69 Madera 0.00% 0 Marin 3.57% 8 Mariposa 0.00% 0 Mendocino 0.00% 0 Merced 0.00% 0 Mono 0.00% 0 Mono 0.00% 0 Napa 0.89% 2 Napa 0.45% 1 Orange 4.46% 10	Lake	0.00%	0
Madera 0.00% 0 Marin 3.57% 8 Mariposa 0.00% 0 Mendocino 0.00% 0 Merced 0.00% 0 Modoc 0.00% 0 Mono 0.00% 0 Mono 0.00% 0 Monterey 0.89% 2 Napa 0.45% 1 Nevada 0.45% 1 Placer 1.34% 3	Lassen	0.00%	0
Marin 3.57% 8 Mariposa 0.00% 0 Mendocino 0.00% 0 Merced 0.00% 0 Modoc 0.00% 0 Mono 0.00% 0 Monterey 0.00% 0 Napa 0.45% 1 Orange 4.46% 10 Placer 1.34% 3	Los Angeles	30.80%	69
Marinosa 0.00% 0 Mendocino 0.00% 0 Merced 0.00% 0 Modoc 0.00% 0 Mono 0.00% 0 Monterey 0.89% 2 Napa 0.45% 1 Orange 4.46% 10 Placer 1.34% 3	Madera	0.00%	0
Manapola 0.00% 0 Merced 0.00% 0 Modoc 0.00% 0 Mono 0.00% 0 Monterey 0.89% 2 Napa 0.45% 1 Nevada 0.45% 1 Orange 4.46% 10	Marin	3.57%	8
Merced 0.00% 0 Modoc 0.00% 0 Mono 0.00% 0 Monterey 0.89% 2 Napa 0.45% 1 Nevada 0.45% 1 Orange 4.46% 10 Placer 1.34% 3	Mariposa	0.00%	0
Modoc 0.00% 0 Mono 0.00% 0 Monterey 0.89% 2 Napa 0.45% 1 Nevada 0.45% 1 Orange 4.46% 10 Placer 1.34% 3	Mendocino	0.00%	0
Mono 0.00% 0 Monterey 0.89% 2 Napa 0.45% 1 Nevada 0.45% 1 Orange 4.46% 10 Placer 1.34% 3	Merced	0.00%	0
Monterey 0.89% 2 Napa 0.45% 1 Nevada 0.45% 1 Orange 4.46% 10 Placer 1.34% 3	Modoc	0.00%	0
Napa 0.45% 1 Nevada 0.45% 1 Orange 4.46% 10 Placer 1.34% 3	Mono	0.00%	0
Nevada0.45%1Orange4.46%10Placer1.34%3	Monterey	0.89%	2
NovadaOrange4.46%10Placer1.34%3	Napa	0.45%	1
Placer 1.34% 3	Nevada	0.45%	1
	Orange	4.46%	10
Plumas 0.00% 0	Placer	1.34%	3
	Plumas	0.00%	0

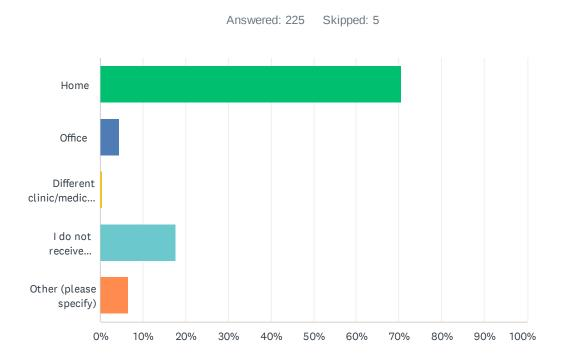
Riverside Sacramento	1.34%	3 13
San Benito	0.00%	0
San Bernardino	1.34%	3
San Diego	9.38%	21
San Francisco	4.91%	11
San Joaquin	0.45%	1
San Luis Obispo	0.45%	1
San Mateo	4.02%	9
Santa Barbara	2.68%	6
Santa Clara	4.91%	11
Santa Cruz	0.00%	0
Shasta	0.00%	0
Sierra	0.00%	0
Siskiyou	0.00%	0
Solano	0.45%	1
Sonoma	1.34%	3
Stanislaus	0.00%	0
Sutter	0.00%	0
Tehama	0.00%	0
Trinity	0.00%	0
Tulare	0.89%	2
Tuolumne	0.00%	0
Ventura	3.13%	7
Yolo	1.34%	3
Yuba	0.00%	0
TOTAL		224

Q3 Are you comfortable receiving psychological services via telehealth?



ANSWER CHOICES	RESPONSES	
Yes	94.59% 210)
No	5.41% 12	2
TOTAL	222	2

Q4 If you receive telehealth, where are you when you receive your services?

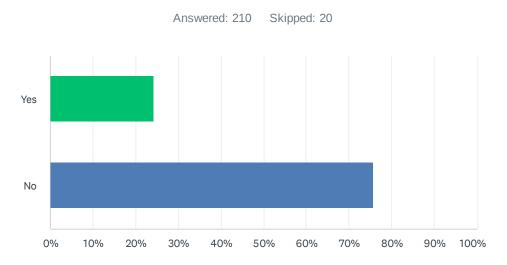


ANSWER CHOICES	RESPONSES	
Home	70.67%	159
Office	4.44%	10
Different clinic/medical location	0.44%	1
I do not receive telehealth services	17.78%	40
Other (please specify)	6.67%	15
TOTAL		225

#	OTHER (PLEASE SPECIFY)	DATE
1	Place with privacy - home or office	7/23/2023 9:27 PM
2	Home, car during work lunch or right after work or before shift	7/7/2023 10:24 AM
3	I provide telehealth services	6/30/2023 5:10 PM
4	I'm a provider. My clients are in their own homes.	6/27/2023 8:48 PM
5	I provide telehealth services and often find clients in their home or at work in a private location.	6/27/2023 5:56 PM
6	NA	6/26/2023 7:07 PM
7	I provide telehealth services	6/26/2023 5:56 PM
8	Car	6/26/2023 5:23 PM
9	I am a provider	6/26/2023 3:52 PM
10	Home/Office	6/26/2023 3:09 PM

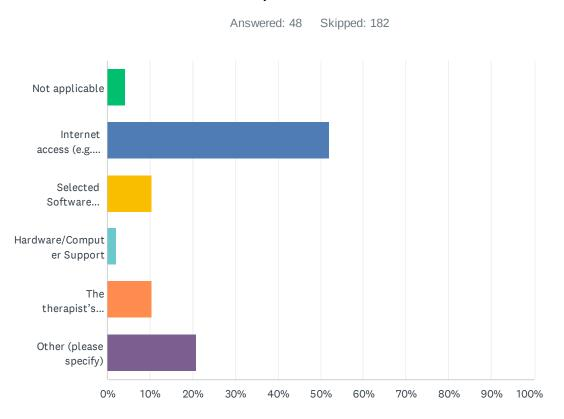
11	My therapist does in-person office visits mixed with occasional telehealth	6/26/2023 2:20 PM
12	Retired now, but have delivered telehealth services in direct service and by supervising clinicians who are providing them	6/26/2023 2:12 PM
13	My car	6/26/2023 1:24 PM
14	As a clinician, I can do telehealth from home or office. I prefer the office.	6/26/2023 1:02 PM
15	Both home or office	6/26/2023 1:00 PM

Q5 Have you experienced any barriers or problems in accessing telehealth?



ANSWER CHOICES	RESPONSES	
Yes	24.29%	51
No	75.71%	159
TOTAL		210

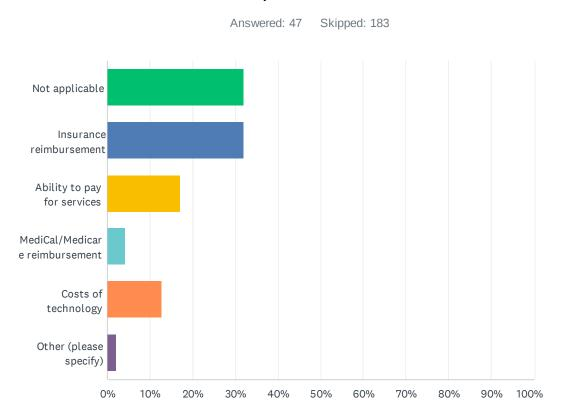
Q6 What are the technical barriers to telehealth that you have experienced?



ANSWER	CHOICES	RESPONSES	
Not applica	able	4.17%	2
Internet ac	cess (e.g., Wi-fi speed)	52.08%	25
Selected S	Software Application	10.42%	5
Hardware/	Computer Support	2.08%	1
The therap	ist's ability to provide service by electronic means	10.42%	5
Other (plea	ase specify)	20.83%	10
TOTAL			48
#	OTHER (PLEASE SPECIFY)	DATE	
1	available, qualified providers	7/3/2023 7:28 PM	
2	Zoom updates, company technology updates or changes.	6/30/2023 7:50 PM	
3	Poor reception & therapist doesn't always listen as well or can't hear exactly what is said & doesn't ask for clarification as often as in-person.	6/28/2023 10:05 AN	1
4	Lack of insurance reimbursement	6/27/2023 5:49 PM	
5	Most of the people I know who need telehealth have difficulty leaving the home and no technology or knowledge of technology. Computers and video visits are not possible. With the pandemic ending most providers are discontinuing telephone appointments for these patients.	6/27/2023 8:59 AM	

6	availability and appropriateness of providers	6/27/2023 8:45 AM
7	It is not always clear whether my insurance will cover or continue to cover video or phone sessions. Both providers and patients are not always able to get clear information	6/26/2023 4:26 PM
8	All of the above, plus problems with services when a non-English language speaker needs help	6/26/2023 2:14 PM
9	Access to in depth information about providers and if I am eligible for care/services	6/26/2023 2:06 PM
10	Sporadic unreliability of connection. Frozen frames or loss of audio.	6/26/2023 1:30 PM

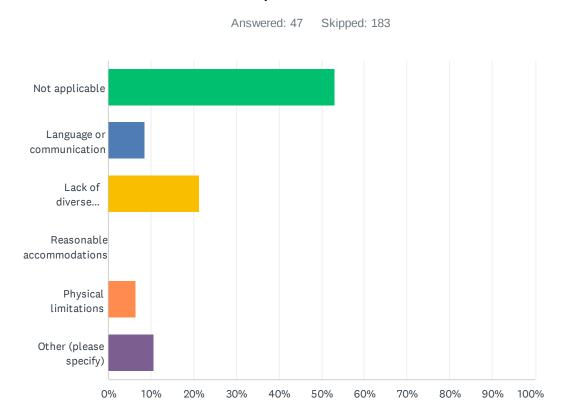
Q7 What are the financial barriers to telehealth that you have experienced?



ANSWER CHOICES	RESPONSES	
Not applicable	31.91%	15
Insurance reimbursement	31.91%	15
Ability to pay for services	17.02%	8
MediCal/Medicare reimbursement	4.26%	2
Costs of technology	12.77%	6
Other (please specify)	2.13%	1
TOTAL		47

#	OTHER (PLEASE SPECIFY)	DATE
1	Computer glitches	6/26/2023 12:46 PM

Q8 What are the physical or cultural barriers to telehealth that you have experienced?



ANSWER CHOICES	RESPONSES	RESPONSES	
Not applicable	53.19%	25	
Language or communication	8.51%	4	
Lack of diverse providers	21.28%	10	
Reasonable accommodations	0.00%	0	
Physical limitations	6.38%	3	
Other (please specify)	10.64%	5	
TOTAL		47	

#	OTHER (PLEASE SPECIFY)	DATE
1	competence of therapist to provide services in a telehealth environment	6/27/2023 8:45 AM
2	Technical problems	6/26/2023 8:09 PM
3	Transmitting forms with confidential information to and from providers is often difficult and/or done in a way that is not secure	6/26/2023 4:26 PM
4	Access	6/26/2023 2:23 PM
5	Accents can be more difficult to understand via internet.	6/26/2023 2:13 PM

Q9 Are there additional concerns related to telehealth which you wish to share?

Answered: 104 Skipped: 126

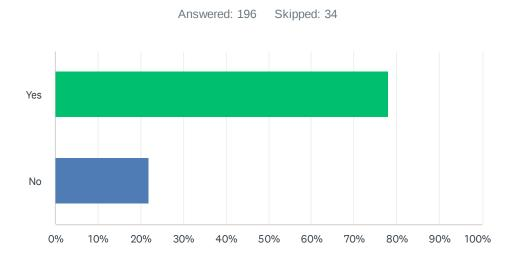
#	RESPONSES	DATE
1	No i absolutely love it!	7/17/2023 1:57 PM
2	Hippa and confidentiality are concerns	7/10/2023 7:29 PM
3	There is a digital divide in who may be able to receive telehealth services. Often those who are lower SES or with greater mental health needs struggle to have the resources for telehealth to be effective (good stable internet connection, device with larger screen, quiet, private area for session).	7/6/2023 5:05 PM
4	Ensuring access to telehealth is maintained and reimbursed as if it were an in person session. Ensuring clinicians have training in use of telehealth and when to refer to in person.	7/6/2023 11:24 AM
5	No concerns. I believe telehealth has made the psychological services more accessible.	7/5/2023 10:56 PM
6	I worry about people losing access to therapy altogether if they can't do it via telehealth.	7/5/2023 3:16 PM
7	Telehealth has supported my ability to access mental health care consistently	7/5/2023 10:51 AM
8	I don't have any concerns about telehealth. I think it is a useful tool that eliminates barriers to service and makes services available to people that would not otherwise be able to access them.	7/5/2023 10:31 AM
9	No	7/5/2023 6:24 AM
10	No	7/2/2023 10:34 AM
11	Lack of interjurisdictional recognition of licensed providers to facilitate patient care. I.e. PsyPact reciprocity	6/30/2023 7:52 PM
12	I am a PhD student in an APA accredited program and think mandatory practicum placements that utilize Tele health would greatly benefit our education. Most of what I have learned about providing telehealth therapy has been from sessions I've received telehealth myself. I also very much like having the option of in person or telehealth sessions with my psychologist.	6/29/2023 11:04 PM
13	No	6/28/2023 10:34 PM
14	Organizations that want us to use telehealth should provide tablets or simple smart phones in their plan for appointments	6/28/2023 9:04 PM
15	No	6/28/2023 3:39 PM
16	Most SoCal & in-network therapists for Blue Cross are no longer offering in-person therapy. Honestly, it feels like most therapists are "phoning-in" service rather than deeply engaging. I think tele-health it's a great option for many, but it shouldn't be the only option.	6/28/2023 10:10 AM
17	-need stable wifi -there are few temporary disconnection due to connectivity issue which cause mild disturbance	6/28/2023 8:28 AM
18	No. It works really well for me.	6/28/2023 12:40 AM
19	WiFi instability is a concern.	6/27/2023 8:51 PM
20	concern that my therapist will stop offering telehealth	6/27/2023 7:43 PM
21	I would like to see telehealth become a standard of care that is widely recognized for its benefits and access opportunities and is reimbursed and supported accordingly.	6/27/2023 5:57 PM
22	No	6/27/2023 4:59 PM
23	Continued access. Continued coverage for it.	6/27/2023 4:09 PM

24	No	6/27/2023 11:32 AM
25	Telehealth improved my ability to receive services. I likely would be unable to consistently receive therapy without it.	6/27/2023 11:23 AM
26	no	6/27/2023 9:58 AM
27	There is a need for in-person psychotherapy, video and internet based care, and for telephone psychotherapy. Some patients need to come in for care, some patients can not come in and have the skills and resources to conduct telehealth via computers and smartphones, but some patients are only accessible over a telephone.	6/27/2023 9:01 AM
28	competence of therapist in providing services via telehealth	6/27/2023 8:45 AM
29	no	6/27/2023 7:53 AM
30	No	6/27/2023 1:36 AM
31	Wish there's more in-person services that are of high quality and affordable	6/26/2023 11:38 PM
32	None	6/26/2023 11:12 PM
33	I would like the option to use something like Zoom which I have access to. It's easiest for me.	6/26/2023 10:51 PM
34	Concerned about Telehealth Group Psychotherapy	6/26/2023 10:22 PM
35	No	6/26/2023 10:16 PM
36	No	6/26/2023 9:47 PM
37	No	6/26/2023 9:39 PM
38	concern that Medicare and insurance companies will stop covering for telehealth services	6/26/2023 9:07 PM
39	N/a	6/26/2023 8:50 PM
40	It's very convenient and I love it.	6/26/2023 8:33 PM
41	No	6/26/2023 8:29 PM
42	Sometimes an erratic internet connection can seriously interfere	6/26/2023 5:57 PM
43	No	6/26/2023 5:29 PM
44	I have worked with several therapists through telehealth and it is not as engaging for both me or the therapist using telehealth.	6/26/2023 5:25 PM
45	None. It works well.	6/26/2023 4:58 PM
46	There needs to be more training of providers around 1) telehealth documentation 2) the legality of telehealth across state lines and 3) assessing when a client might not be appropriate for telehealth	6/26/2023 4:27 PM
47	It is beneficial to the patients with disabilities and other situations.	6/26/2023 4:08 PM
48	I like telehealth services. I would not have participated in treatment in the past without it. As I look to restarting my treatment, telehealth availability is crucial.	6/26/2023 4:03 PM
49	no	6/26/2023 3:58 PM
50	No	6/26/2023 3:39 PM
51	no	6/26/2023 3:14 PM
52	Telehealth has allowed individuals who live in underserved regions (e.g., High Desert, Twenty- nine Palms) receive otherwise inaccessible care.	6/26/2023 3:07 PM
53	It is so much easier to receive treatment now. Before, I would have to frequently cancel sessions because of issues with commuting and traffic.	6/26/2023 2:39 PM
54	Improve in-home internet reliability. Often lags, slow downs, interruptions, which can be frustrating and disruptive. Put pressure on Comcast, etc. to get their act together and improve services. Not just for entertainment, but for work and healthcare!	6/26/2023 2:38 PM

55	none	6/26/2023 2:32 PM
56	In my experience, some telehealth professionals can't see your body language and sometimes don't know the true condition clients are in when ending a session. Quite a few people will say they are fine but may be showing body language that suggest otherwise.	6/26/2023 2:23 PM
57	Potentially privacy	6/26/2023 2:22 PM
58	no	6/26/2023 2:21 PM
59	As a provider I am also a "consumer' of the service in a certain sense (and maybe I was sent the wrong survey)but I think it is critical that we find ways to make telehealth accessible, especially for those in remote areas, without funds or access to transportation, and in languages beyone English	6/26/2023 2:16 PM
60	Yes, how engaging can a therapy session be if it is not face to face?	6/26/2023 2:07 PM
61	None.	6/26/2023 2:04 PM
62	Doesn't provide as much value	6/26/2023 2:03 PM
63	I am a clinical psychologist, and also see one myself as a patient. I enjoy having the flexibility with my own patients, as well as being a patient. While in person is preferred, telehealth is certainly a viable option, particularly for those in crisis.	6/26/2023 1:59 PM
64	I think it provides equitable care, particularly for those with small children, work, language needs. I provide care in a language very many people do not speak and for population (physicians) that doesn't have much time. I think tele-health is necessary!	6/26/2023 1:52 PM
65	I began providing telehealth at the VA 15 years ago. Once clients understand that privacy is required, other electronic devices must be turned off and they must remain connected for the full agreed time, I have found telehealth as effective as in person treatment.	6/26/2023 1:49 PM
66	Some barriers to access telehealth services would be inconsistent internet, shared phone or computer, lack of private space	6/26/2023 1:48 PM
67	NO	6/26/2023 1:41 PM
68	No, in my experience as a clinical psychologist and someone who utilizes telehealth, it has created opportunities to treat those who otherwise may not be able to access services, and for myself is very convenient with a busy work schedule, otherwise I would miss on telehealth for my own self-care and needs.	6/26/2023 1:40 PM
69	Some clients have privacy issues where their computer is located so they must use their smart phone or audio only.	6/26/2023 1:31 PM
70	Primarily educational: making sure consumers understand how to be prepared for a psychotherapy session (locate a private/confidential space where they are physically comfortable)	6/26/2023 1:28 PM
71	No	6/26/2023 1:27 PM
72	It is impersonal and not as effective as in person therapy and not worth the money	6/26/2023 1:24 PM
73	CA needs to join PSYPACT	6/26/2023 1:19 PM
74	No. It is a valuable option and should receive full support and reimbursement.	6/26/2023 1:19 PM
75	Poor connection Internet speed Hard to hear and understand each other	6/26/2023 1:18 PM
76	Only concern is to force clinicians back to their office when so many more people have received help because most everyone has a phone but not a car or any transportation or the extra time and money it takes to get to an office. Within California not just close distance is important also.	6/26/2023 1:15 PM
77	No concerns. I very much appreciate the ability to access my provider over Zoom.	6/26/2023 1:11 PM
78	No	6/26/2023 1:09 PM
79	The downside is technology issues like internet going out but the increased access is worth it.	6/26/2023 1:05 PM
80	No	6/26/2023 1:05 PM

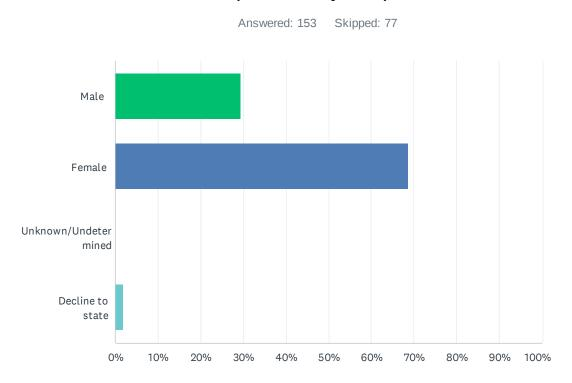
81	no	6/26/2023 1:04 PM
82	Some of my patients are not easily mobile. They need telehealth when they cannot find transportation or are not physically feeling well enough to drive. I see many patients who are not within the city limits of my town.	6/26/2023 1:04 PM
83	Harder to read body language and couples can more easily get up and leave the setting	6/26/2023 1:01 PM
84	No	6/26/2023 1:00 PM
85	California not joining PsyPact is a big barrier to Telehealth access, because if move to another state and want to retain access to my CA therapist I can't, or if I want to do couples therapist with a long distance partner in another state I can't.	6/26/2023 12:51 PM
86	I am now able to continue to provide services to clients that move out of the area or who are unable to find available providers in their area of the state.	6/26/2023 12:51 PM
87	I provide telehealth services. It has been incredibly helpful in getting rid of transportation barriers, but not everyone has access to reliable internet for video sessions and some people still struggle to have a phone.	6/26/2023 12:51 PM
88	I found some providers who had availability but they were located in other states. It's unfortunate that CA doesn't allow inter-state practice.	6/26/2023 12:51 PM
89	Occasionally there is not good internet service for my clients —screen will freeze or there will be a time delay.	6/26/2023 12:50 PM
90	No, I think it is an awesome addition to the field. Clients make appointments that often otherwise would have been canceled.	6/26/2023 12:50 PM
91	Low insurance reimbursement for out of network providers	6/26/2023 12:49 PM
92	No	6/26/2023 12:48 PM
93	Telehealth is a good option. Makes services more accessible.	6/26/2023 12:47 PM
94	No	6/26/2023 12:46 PM
95	Concerns about wheter the therapist is paying attention (no idea what distractions may be happening at their end).	6/26/2023 12:46 PM
96	Confidentiality and unsure if clinician is in a private space when in session	6/26/2023 12:46 PM
97	I also provide Telehealth therapy services as well as receive them. Biggest barrier I've bumped into with my clients is privacy	6/26/2023 12:45 PM
98	No	6/26/2023 12:45 PM
99	i'm worried insurance won't continue to cover telehealth and it is very important that it continue to be covered	6/26/2023 12:45 PM
100	With telehealth, I can get a qualified provider farther away from my home and I am not limited to just those providers around me. This allows me to get the best quality care at the cost that is best for me.	6/26/2023 12:45 PM
101	Most patients like TH because of it's convenience, makes it easier to attend appts as they don't have to make their way to the clinic.	6/26/2023 12:44 PM
102	No	6/26/2023 12:44 PM
103	Sometimes technology can cause some disruptions to my sessions. Also, the limitations of my therapist's license inhibits me from continuing with my therapy when I am traveling out of state.	6/26/2023 12:44 PM
104	NA	6/26/2023 12:42 PM

Q10 Would you be willing to provide demographic information?

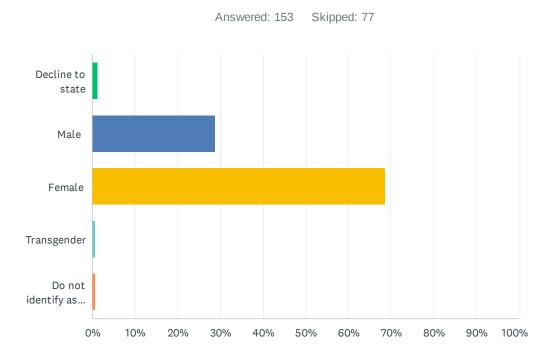


ANSWER CHOICES	RESPONSES	
Yes	78.06%	153
No	21.94%	43
TOTAL		196

Q11 What sex were you assigned at birth, on your original birth certificate? (select only one)

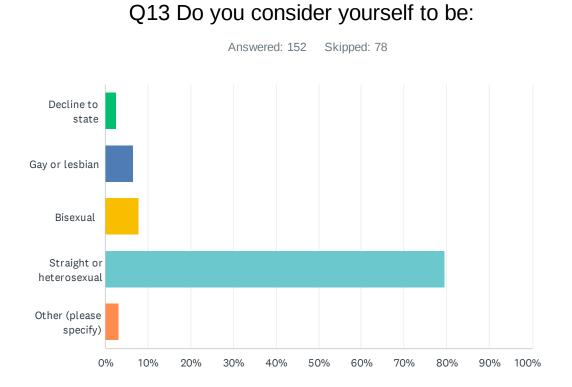


ANSWER CHOICES	RESPONSES	
Male	29.41% 45	
Female	68.63% 105	
Unknown/Undetermined	0.00% 0	
Decline to state	1.96% 3	
TOTAL	153	



ANSWER CHOICES	RESPONSES	
Decline to state	1.31%	2
Male	28.76%	44
Female	68.63%	105
Transgender	0.65%	1
Do not identify as male, female, or transgender	0.65%	1
TOTAL		153

Q12 How do you describe yourself?

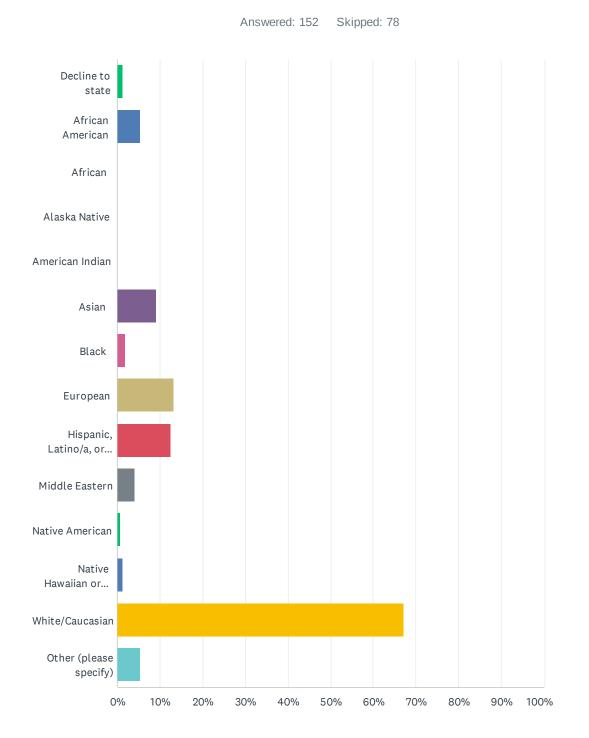


ANSWER CHOICES	RESPONSES
Decline to state	2.63% 4
Gay or lesbian	6.58% 10
Bisexual	7.89% 12
Straight or heterosexual	79.61% 121
Other (please specify)	3.29% 5
TOTAL	152

#	OTHER (PLEASE SPECIFY)	DATE
1	Queer	7/10/2023 4:46 PM
2	Asexual	6/27/2023 11:24 AM
3	Other	6/26/2023 9:48 PM
4	Queer	6/26/2023 3:59 PM
5	Asexual	6/26/2023 12:45 PM

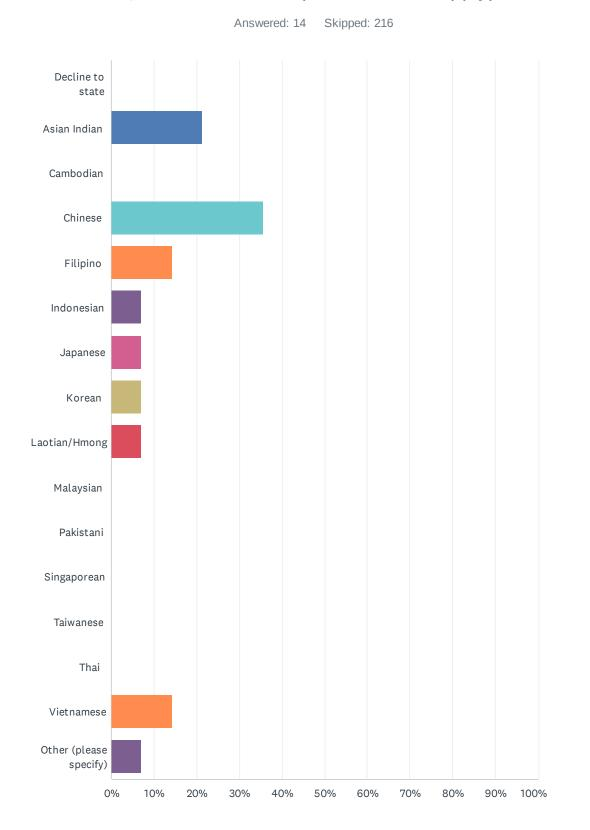
24 / 32

Q14 With which race(s) do you identify? (Select all that apply)



ANSWER CHOICES	RESPONSES	
Decline to state	1.32%	2
African American	5.26%	8
African	0.00%	0
Alaska Native	0.00%	0
American Indian	0.00%	0
Asian	9.21%	14
Black	1.97%	3
European	13.16%	20
Hispanic, Latino/a, or of Spanish origin	12.50%	19
Middle Eastern	3.95%	6
Native American	0.66%	1
Native Hawaiian or other Pacific Islander	1.32%	2
White/Caucasian	67.11%	102
Other (please specify)	5.26%	8
Total Respondents: 152		

1 Armeni	an	7/5/2023 10:57 PM
2 Ashker	nazi	6/27/2023 11:33 AM
3 Jewish		6/27/2023 10:55 AM
4 appalae	chian white	6/27/2023 7:53 AM
5 Two an	d more	6/26/2023 9:48 PM
6 Jewish		6/26/2023 2:33 PM
7 African		6/26/2023 2:24 PM
8 Ashker	nazi Jewish	6/26/2023 12:51 PM



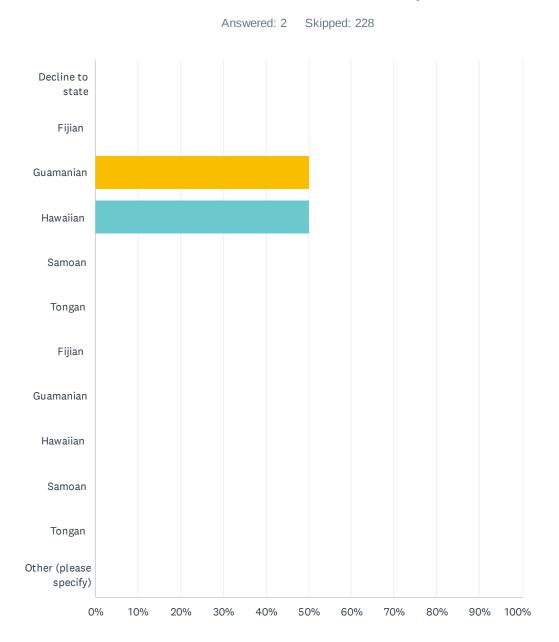
Q15 Asian Details (select all that apply)

ANSWER CHOICES	RESPONSES	
Decline to state	0.00%	0
Asian Indian	21.43%	3
Cambodian	0.00%	0
Chinese	35.71%	5
Filipino	14.29%	2
Indonesian	7.14%	1
Japanese	7.14%	1
Korean	7.14%	1
Laotian/Hmong	7.14%	1
Malaysian	0.00%	0
Pakistani	0.00%	0
Singaporean	0.00%	0
Taiwanese	0.00%	0
Thai	0.00%	0
Vietnamese	14.29%	2
Other (please specify)	7.14%	1
Total Respondents: 14		
# OTHER (PLEASE SPECIFY)		DATE

Burmese	6/26/2023 2:33 PM
---------	-------------------

1

Q16 Native Hawaiian or other Pacific Islander (Select all that apply)



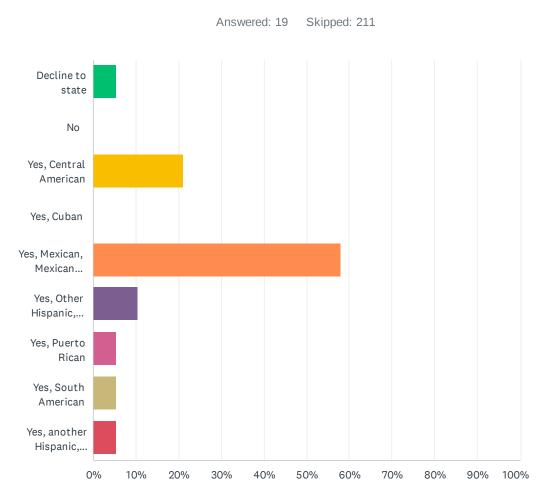
Decline to state	0.00%	0
Fijian	0.00%	0
Guamanian	50.00%	1
Hawaiian	50.00%	1
Samoan	0.00%	0
Tongan	0.00%	0
Fijian	0.00%	0
Guamanian	0.00%	0
Hawaiian	0.00%	0
Samoan	0.00%	0
Tongan	0.00%	0
Other (please specify)	0.00%	0
Total Respondents: 2		

OTHER (PLEASE SPECIFY)

There are no responses.

DATE

Q17 Are you Hispanic, Latino/a, or of Spanish origin? One or more categories may be selected.



ANSWER CHOICES	RESPONSES	
Decline to state	5.26%	1
No	0.00%	0
Yes, Central American	21.05%	4
Yes, Cuban	0.00%	0
Yes, Mexican, Mexican American, Chicano/a	57.89%	11
Yes, Other Hispanic, Latino/a or Spanish origin	10.53%	2
Yes, Puerto Rican	5.26%	1
Yes, South American	5.26%	1
Yes, another Hispanic, Latino/a, or of Spanish origin (specify)	5.26%	1
Total Respondents: 19		

#

YES, ANOTHER HISPANIC, LATINO/A, OR OF SPANISH ORIGIN (SPECIFY)

DATE

1	Spanish	6/26/2023 4:57 PM